# IP Telephony Solution for Train Traffic Control Center (General Train)





AddPacTechnology

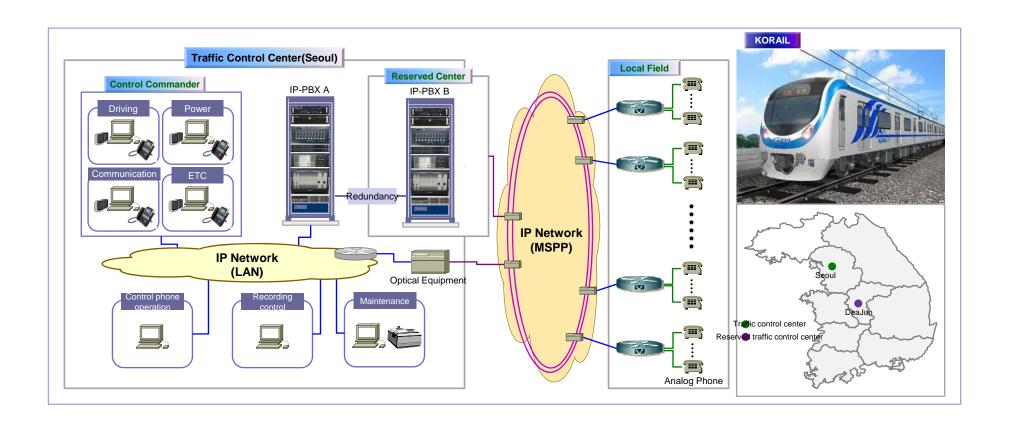
Sales and Marketing

#### Contents

- IP Telephony Network Diagram for General Train Traffic Control Center (Korail)
- IP Telephony Solution Components (Example)
  - AP6800 Large Scale VoIP Gateway (Long Distance Support)
  - IPNext3000 Call Manager
  - AP-NR2000L IP Voice Recording Server
  - AP-MC1500 Voice MCU
  - AP2620 VoIP Gateway with Voice Recording Feature
  - AP-IP300 IP Phone
  - AP-PT50 Extend Speed-Dial Box
  - AP-SAC Smart Attendant Console
  - AP-SNMS Smart IP Telephony NMS

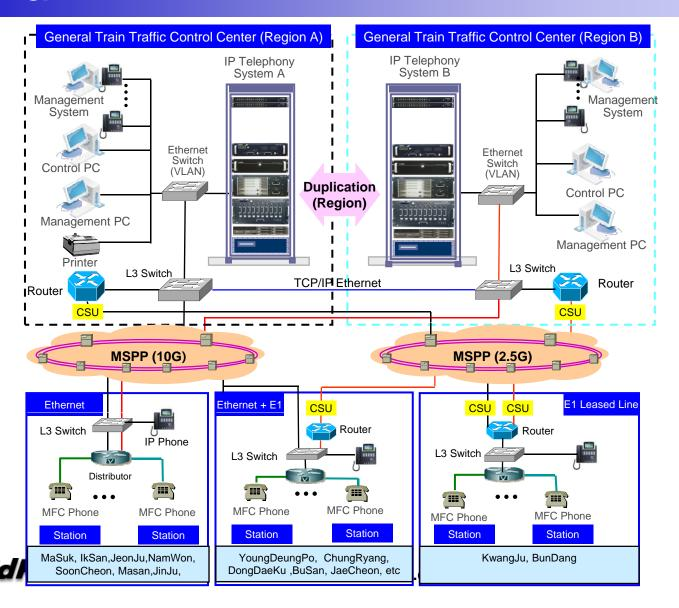


# IP Telephony Network Diagram for Korail(cont..)





# IP Telephony Network Diagram for Korail



# IP Telephony Solution Components



AP6800 VoIP Gateway (Large Scale, Long Distance)



## Large Capacity VoIP Gateways

Product	AP6500	AP6800	
Available VoIP Modules	AP-N1-FXS32 AP-N1-FXO32	AP-N1-FXS32 AP-N1-FXO32	
Analog Ports	Up to 128 (32-Port Module x 4)	Up to 256 (32-Port Module x 8)	
Signaling	SIP, H.323	SIP, H.323	
CPU Redundancy (Dual CPU)	Support (Option)	Support (Option)	
E&M	N/A	N/A	
Module Slot for VoIP Module	4 Slots	8 Slots	
LAN Port	2	2	
Console	1	1	
Dual Power Supply (Option)	Support	Support	



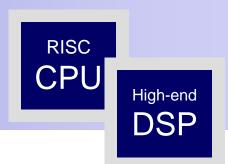
#### Main Features


#### AP6800 Large Scale VoIP Gateway

- SIP/MGCP Concurrent Redundancy Stack Embedded
- High Performance RISC Processor
- Dual CPU Redundancy (Active, Standby) for System Stability
- Dual Power Redundancy (AC, DC) selectable at ordering
- Hot-Swap Function Support
- Up to 256 Analog Interface Port (32Port Board x 8 Ea) Support
- Two(2) 10/100/1000Mbps Giga-Bit Ethernet Interface
- G.711/G.726/G.723/G.729, T.38 Fax, VAD, etc
- Powerful Network Protocols (PPPoE, DHCP, Static Routing, etc)
- Firmware Upgradeable Architecture
- VPMS (VoIP Plug&Play Management System) for Large Scale Deployment
- Advanced Voice QoS Mechanism



AP6800 Large Scale VoIP Gateway





AP6800 Large Scale VoIP Gateway






#### Hardware Specifications

AP6800 VoIP Gateway	Basic Specifications	
Dual Redundancy CPU	High-End RISC Microprocessor, Dual Redundancy CPU (Active, Standby)	
Voice Interface	Up to 256-Port FXS Voice Interface Up to 256-Port FXO Voice Interface	
	32-Port Analog FXS Board, FXO Board	
Ethernet Interface	2-Ports 10/100/1000Mbps Giga Ethernet Interface(RJ-45)	
Flash Memory/CPU	8Mbyte High-speed Flash Memory	
Base Memory/CPU	64/128Mbyte High-speed SDRAM	
Power Requirement	Dual Power Supply / VAC 110~220V, 50/60Hz, 880Watt	
Operating Temperature	0°C ~ 45°C (32 °F ~ 122°F)	
Storage Temperature	-40°C ~ 85°C (-40°C ~ 185°F)	
Relative Humidity	5% ~ 95% (Non-condensing)	
Dimensions	400mm x 482mm x 340mm (H x W x D)	





**CPU Board** 

32Port **FXS Board** 

Power Supply



# IPNext3000 Call Manager





#### Main Features

#### IPNext3000 Call Manager

- IP based Advanced PBX Solution
- IPv4/IPv6 based Dual Network Protocol Support
- Internal/External RTP Proxy Function Support
  - External RTP Proxy Server for Private Address: AP-RS2000
- Internal/External Presence Function Support with Smart Messenger
  - External Presence Server : AP-PS2000
- Powerful Management and User Friendly Features
- Fault Tolerant and Scalability Architecture
- High-performance Video, Audio, and Voice Service
- Firmware Upgradeable Architecture
- Dual System Redundancy Architecture
  - Two(2) 3.5 Inch Hard Disk (RAID 1) / System
  - Two(2) Gigabit Ethernet Interface / System
- Dual Redundancy Power Module



IPNext3000 Call Manager



- 64bit High-End Microprocessor Computing Power
- Main Chassis
  - Dual Redundancy CPU Boards for System Fault Tolerant
    - Two(2) 10/100Mbps Gigabit Ethernet
    - One(1) RS-232C Console (RJ45)
    - Two(2) 3.5 Inch Hard Disk Interface Slot (RAID 1)
  - Dual Redundancy Power Supply Module
  - Hot-Swap Features






IPNext3000 Call Manager




#### IPNext3000 Front Side



IPNext3000 Call Manager

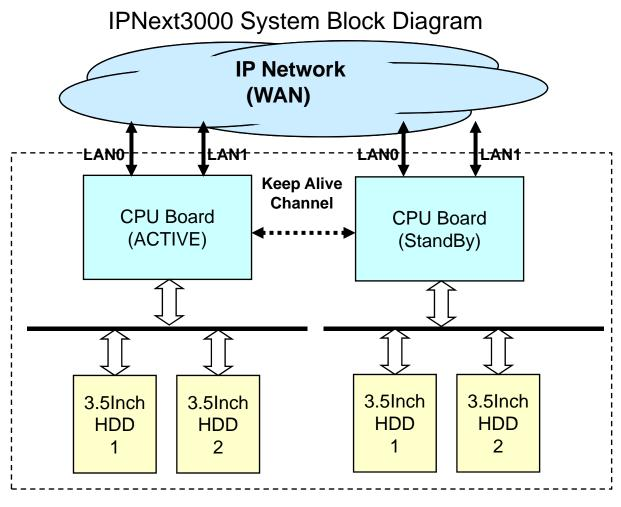


#### IPNext3000 Back Side



## System Redundancy Features

IPNext3000 Call Manager

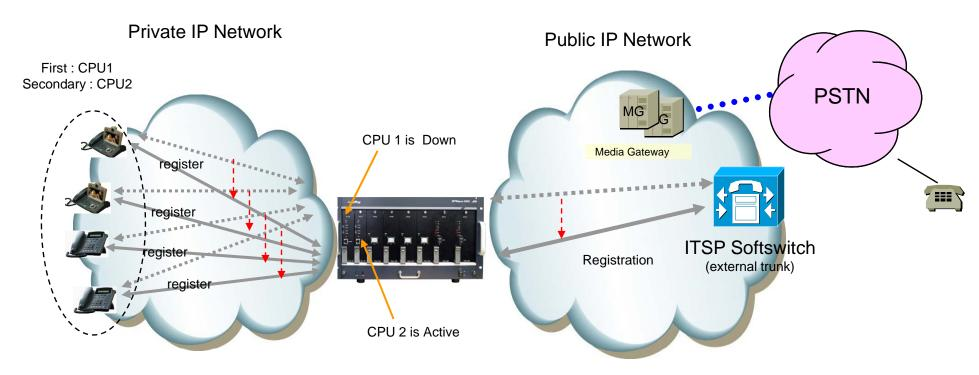




## System Redundancy Features

#### IPNext3000 Call Manager

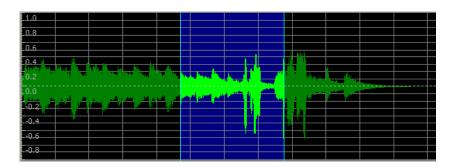
- Active— Active Duplication Scheme
- Active Standby Duplication Scheme
- VRRP based Duplication Scheme



Active – Standby Duplication Scheme (example)



# AP-NR2000L IP Voice Recording Server





#### Main Features

#### AP-NR2000L IP Voice Recoding Server

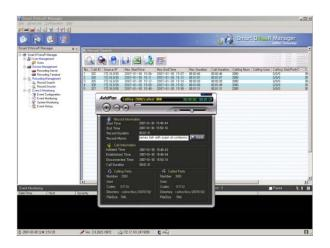
- IP based Network Voice Recording Server
- Powerful Management and User Friendly Features
- Fault Tolerant and Scalability Architecture
- High-performance Voice Recoding Service
- External Voice Transcoder(ex:AP-VTC1000) Interworking Support
- Firmware Upgradeable Architecture
- Two(2) Gigabit Ethernet Interface
- Ten(10) 3.5Inch IDE type Hard Module Slot
- RAID 1 Hard Disk Backup
- Smart Digital Voice Recording Management Software



AP-NR2000L IP Voice Recoding Server



- RISC Microprocessor Computing Power
- Main Chassis
  - Network Interface
    - Two(2) 10/100/1000Mbps Gigabit Ethernet
    - One(1) RS-232C Console (RJ45)
  - Ten(10) Hard Disk Interface Slot for RAID1 Configuration

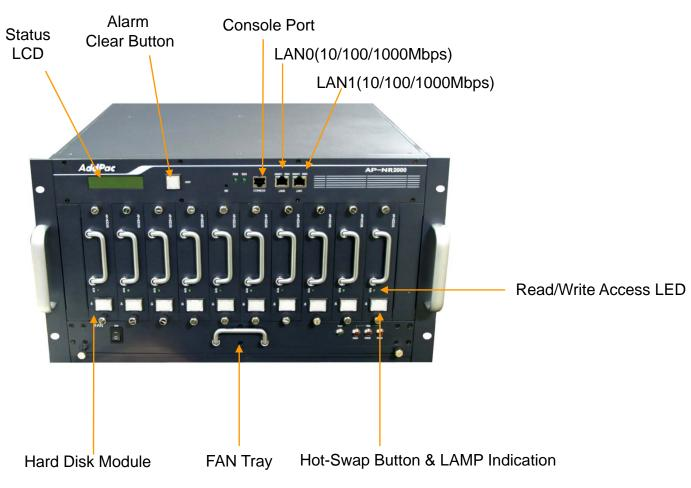




AP-NR2000L IP Voice Recoding Server



#### Front Side






AP-NR2000L IP Voice Recoding Server



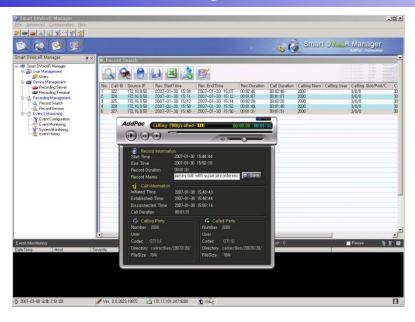
#### **Back Side**





## Smart DV<sub>oice</sub>R Management Program

AP-NR2000L IP Voice Recoding Server

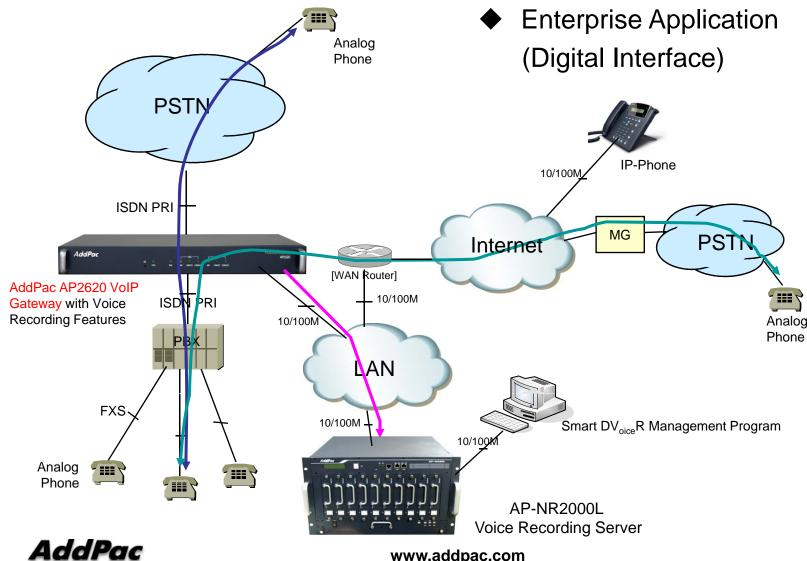


- Call History Management (search/modify/delete/save)
- Media Play Management (Play/Stop/Seek/Pause)
- Live Call List Management, Live Call Monitoring
- Local Backup (File Manager Support, PC HDD, DVD) and Local Play
- User Management (registration/modify/delete/search)
- Server Status (CPU/Memory/HDD) & Event Monitoring
- Waveform Analyzing Function
- Recording Source Management (VoIP Gateway, IP Phone, etc)
- Live Recording Board



## Network Service Diagram

AP-NR2000L IP Voice Recoding Server



## AP-MC1500 Audio MCU




#### Main Features

#### AP-MC1500 Voice MCU

- IP based Hardware Audio Mixing Solution
- Two(2) DSP Module Slots for Audio Mixing
- 64Ch, 128ch Audio Mixing DSP Modules
- Compact PCI Style Hot-Swap Support
- Support Various Conference System Model
- Scalability and Flexibility
- High-performance Voice Mixing Service
- SIP and H.323 VoIP Signaling Support
- Various Voice Codec Support (G.711, G.729, G.723, etc)
- Two(2) 10/100Mbps Fast Ethernet Interface
- Firmware Upgradeable Architecture
- Audio Solution with Outstanding Network Service Capability



AP-MC1500 Audio MCU

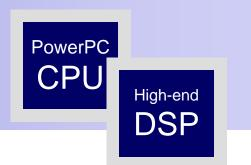


- High Performance RISC Microprocessor Computing Power
- Built-in High-end Programmable DSP Hardware Architecture
- Main Chassis
  - Network Interface
    - Two(2) 10/100Mbps Fast Ethernet
    - One(1) RS-232C Console (RJ45)





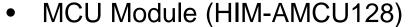
AP-MC1500 Audio MCU



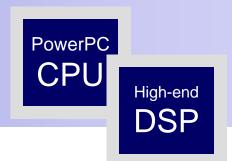




#### AP-MC1500 Audio MCU



- High quality Audio Mixing
- 128Channel Audio Mixing
- Compact PCI Style Hot-Swap Function
- High-End Programmable DSPs
- Parallel DSP Processing for High Quality Audio Mixing
- Concurrent Different Audio Codec Support
- MCU Module (HIM-AMCU64)
  - High quality Audio Mixing
  - 64 Channel Audio Mixing
  - Compact PCI Style Hot-Swap Function
  - High-End Programmable DSPs
  - Parallel DSP Processing for High Quality Audio Mixing
  - Concurrent Different Audio Codec Support
  - Cascade Support





# AP2620 VoIP Gateway with Voice Recording Feature



## VoIP Gateways with Voice Recording Extension

Product	AP2620	AP2640	AP2650	AP-MG3000
	Addres 1 1 1 1 1 1 1 1 1 1 1 1 1 1 1 1 1 1 1	The state of the s	* AMPHA THE STATE OF THE STATE	
Available Modules	AP-FXS4 AP-FXO4 AP-FXS2O2 AP-E&M4 AP-E1	AP-FXS8 AP-FXO8 AP-FXS4O4 AP-E&M8 AP-E1	AP-FXS8 AP-FXO8 AP-FXS4O4 AP-E&M8 AP-E1	APv2-1E1 APv2-2E1 APv2-4E1
Analog Ports	Up to 8	Up to 32	Up to 32	N/A
Signaling	SIP, H.323	SIP, H.323	SIP, H.323	SIP, H.323
Digital E1/T1	Up to 2E1/T1	Up to 2E1/T1	Up to 2E1/T1	Up to 4E1/T1
E&M	Support	Support	Support	N/A
Module Slot	Two(2)	Four(4)	Four(4)	Two(2)
LAN Port	2	2	2	2
Console	1	1	1	1
Power	Single PSU	Single PSU	Dual PSU	Single PSU

#### Main Features

AP2620 VoIP Gateway

- Voice Recording Interface Support
- FXS, FXO, E&M, Digital E1/T1 VoIP Interface
- Two(2) Module Slots for Analog/Digital VoIP Interface
- Up to 2E1/T1 Digital Interface
- Up to 8 Port Analog Interface
- IPv4/IPv6 Address Support
- SIP, H.323, MGCP VoIP Signaling Support
- Firmware Upgradeable Architecture
- Rack Mountable Chassis









#### Main Features

- 4.3 Inch Color LCD Display
- External I/O Interface
  - Audio In/Out
  - Two(2) Fast Ethernet Interface
  - PSTN FXO Interface (optional)
- PoE (Power over Ethernet) Support
- 25 Speed Dial button with Presence Indication Lamp
- Audio Broadcasting Controller & Terminal
- Providing Powerful Push-to-Talk Service
- Powerful Color GUI
- IPv4/IPv6 Address Support
- SIP, H.323 Signaling Support
- High-end Error Resilient Against Various Packet Error



- RISC+DSP Microprocessor Computing Power (Dual Processor Architecture)
- High Quality 4.3 Inch Color LCD Panel
- 25 Speed Dial Key & User Presence Indication LED
- Optional PSTN Backup Interface
  - FXO Interface
- High quality Audio and Voice Interface
  - Stereo Audio Input Connector
  - Stereo Audio Output Connector
- Network Interface
  - Two(2) 10/100Mbps Fast Ethernet
- USB Host Mode Interface
  - USB Memory(Flash, HDD), etc
- Power Supply
  - Power over Ethernet
  - External Power Adaptor (5V, 3A)









### AP-PT50 Extend Key Box



### IP Extend Key Pack Comparison Table

Model Service Features	AP-PT100	AP-PT50	AP-PT20
Key Type	7 inch LCD Touch Screen	Push Button with User Presence Indication LAMP	Push Button with User Presence Indication LAMP
Key Number	Default : 9(row) x 4(column) = 36	60 Key	40 Key
User Presence Indication	Support	LED on, LED off, LED Blink	LED on, LED off, LED Blink
Multiple Cascading	Support	Support	Support
Speaker	Support	Support	Support
LAN Port	2	2	2
PoE(Option)	Support	Support	Support
Application	IP Phone or Video Phone Extend Key Pack	IP Phone or Video Phone Extend Key Pack	IP Phone or Video Phone Extend Key Pack



### Main Features

#### AP-PT50 IP Extend Key Pack

- Speed Dialing Terminal with User Presence Indication LAMP
- 60 (3 Column x 20 Row) Speed-Dial Key Buttons
- Inter-working with IP Terminal, Presence Server, Call Manager
- Multiple Terminal Cascading Feature
- User Presence Indication LED (on, off, blink)
- User Presence Group Feature
- Firmware Upgradeable Architecture
- PoE (Power over Ethernet) Function



### Hardware Specification

AP-PT50 IP Extend Key Pack



- RISC+DSP Microprocessor Computing Power
- 60 Speed Dial Key with User Presence LAMP
- Optional PoE (Power over Ethernet) Interface
- Network Interface
  - Two(2) 10/100Mbps Fast Ethernet
- Power Supply
  - Power over Ethernet (Option)
  - External Power Adaptor (5V, 2A)
  - Power Switch
- Connector for Cascading







### Hardware Specification

AP-PT50 IP Extend Key Pack








### Hardware Specification

AP-PT50 IP Extend Key Pack



#### **Back Side**





# AP-SAC Smart Attendant Console (Touch Screen Version)



### Contents

- Overview
- Touch Screen based Attendant Console System Diagram
- Touch Screen based Attendant Console Feature
- Touch Screen based Attendant Console UI
  - Login Feature
  - Main Screen Feature



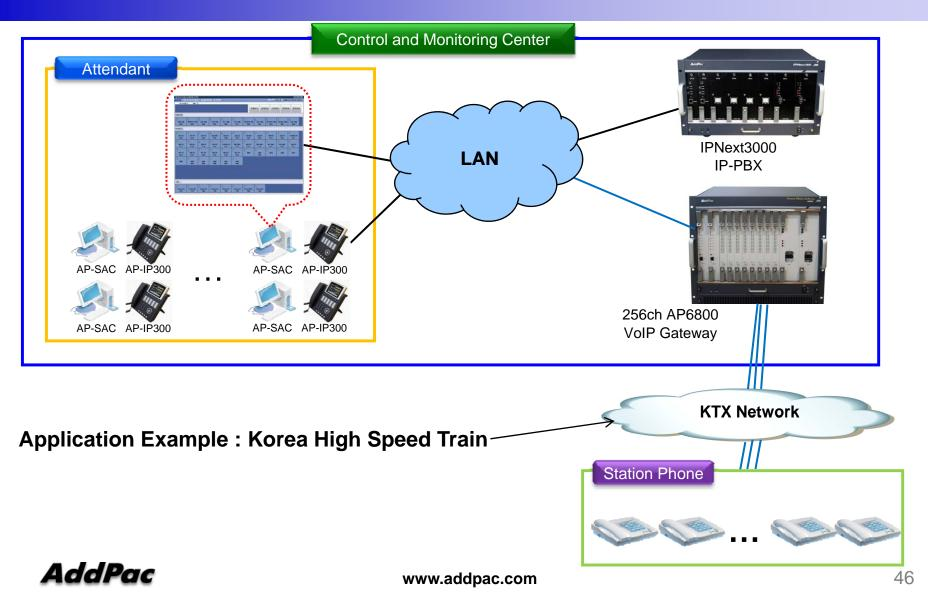
### Overview

### Support Efficiently Call Routing and Smart Presence Service

- Touch Screen based Attendant Console Function
  - Support Call Routing Service
  - Support User Presence Information
  - Support Phone Number Presence Information
  - Support Attendant Phone Call Control
  - Support Call Status Display
  - Support Group Call(Conference)
  - Support Various Monitoring Group



# Touch Screen based Attendant Console System Diagram



## Touch Screen based Attendant Console Feature

- User Login Service
  - User Login and Logout Feature
- Monitoring and Group Management Service
  - Support Various Group
    - Attendant and Direct Phone Group
    - Office Phone Group
    - Conference Call Group
  - Support Group Management Feature
    - Add Group, Rename Group, Delete Group
    - Add User, Delete User
    - Add Conference Room, Delete Conference Room



## Touch Screen based Attendant Console Feature

- Monitoring and Group Management Service
  - Presence Feature
    - Phone Presence Status
      - Online, Working, Away, Absence
      - Be In Conference, Call Busy
    - User Presence Status
      - PC Online, Phone Online, PC-Phone Online
      - Working, Away, Absence
      - Be In Conference, Call Busy
    - Display Call Status
      - Display Call Status Icon for Talking Time
  - Call Control Feature
    - Interoperate with Monitoring Phone Information
    - Manual Call Dial
    - Drag and Drop Call Transfer and Manual Call Transfer

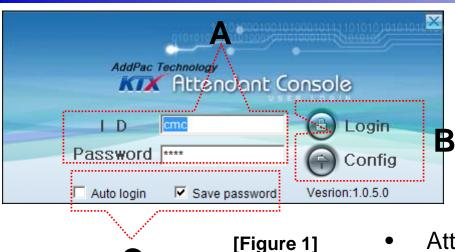


## Touch Screen based Attendant Console Feature

- Attendant Phone Call Control Service
  - Display Phone Call Status
    - Display Call Status Icon for Call Stat
    - Display Talking Call Status Icon for Talking Time
    - Support Multi-Call
  - Phone Call Control Feature
    - Dial to Monitoring Phone and Conference
    - Incoming Call Answer
    - Active Call Hold and UnHold
    - Call Transfer
    - Call Disconnect
    - Interoperate with Monitoring Phone Information
      - Drag and Drop Call Transfer and Manual Call Transfer

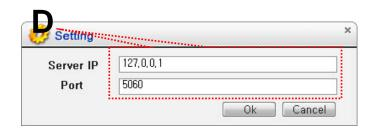


# Touch Screen based Attendant Console User Login





[Figure 3]



[Figure 2]

- Attendant Console Login
  - [Figure 1] shows the login picture of KTX
     Attendant Console program. "E" of [Figure3] is
     lcon of KTX Attendant Console Program.
  - When program is started initially, user should set the network configuration parameter such as IP address, Port number of Presence Server.[Figure2]
  - After inputting ID and Password, press the login button



## Touch Screen based Attendant Console Main Screen –Call Control



A Part

Answer

통신 관제

Hold(F3)

대구전력 관제

- Attendant Phone Call Control Part
  - Display Call Status

12/14/2009 5:17:00 PM

Drop(F5)

보선 관제

Transfer

기술지원 관제

Ringing

서울 IEC

5100

Talking

서울 IEC

5100

Talking


서울 IEC

5100

- Support Multi-Call Display
- Support Call Control Feature
  - Dial, Answer
  - Hold/UnHold
  - Transfer
  - Drop
- Support Short Key Call Control



# Touch Screen based Attendant Console Main Screen – Monitoring



B Part

® 16 78 00

Answer

Monitoring Group Part

Transfer

Hold(F3)

Support Various Group

Drop(F5)

- Attendant and Direct Phone Group
- Office Phone Group
- Support Group Management Feature
  - Add Group, Rename Group, Delete Group

서울 IEC

5100

서울 IEC

5100

**II** 

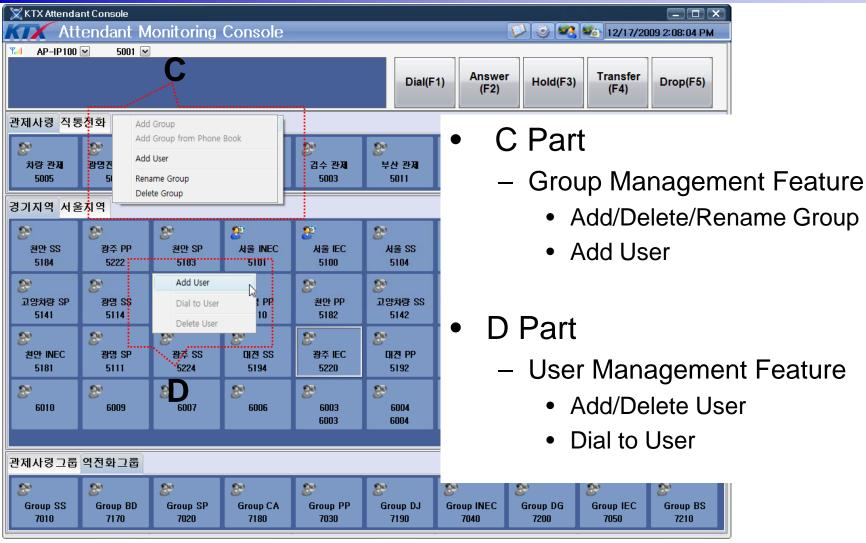
서울 IEC

5100

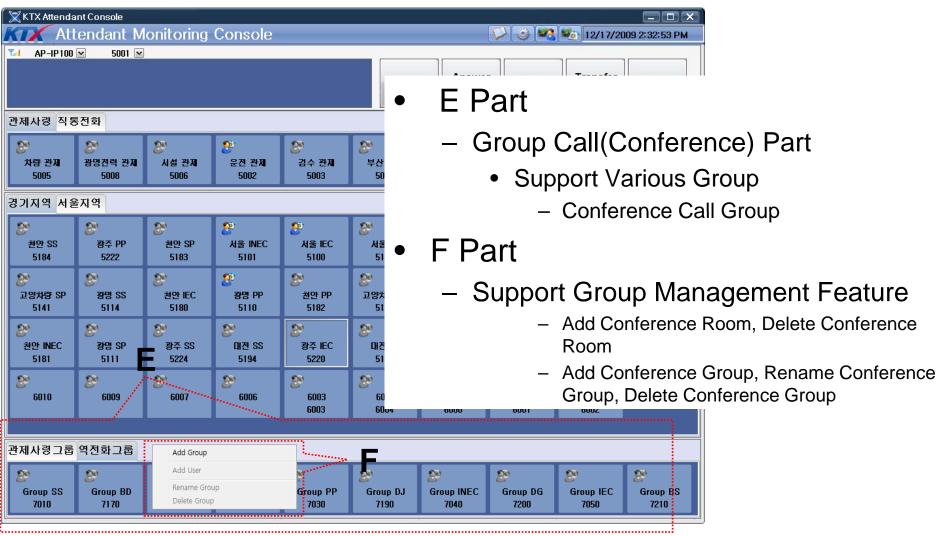
- Add User, Delete User
- Provide Various User Presence Status
  - » PC Online, PC-Phone Online, Phone Online
  - » Offline, Away, Absence
  - » Be in Conference, Call Busy
- Display Call Status



# Touch Screen based Attendant Console Main Screen – Monitoring Group



# Touch Screen based Attendant Console Main Screen – Group Call



### **Smart NMS**

Smart Network Management System



#### Main Features

- Web-based Management
- Network Resource Management
- Device Fault Management

Device Fault History Management

- Device Status Information
- Notification Management
- Fault Statistics
- Model & Service Management





### Thank you!

AddPac Technology Co., Ltd. Sales and Marketing

Phone +82.2.568.3848 (KOREA) FAX +82.2.568.3847 (KOREA) E-mail sales@addpac.com

