LMR(Land-to-Mobile Radio) Gateway Radio Interface











AddPac Technology

Sales and Marketing

Contents

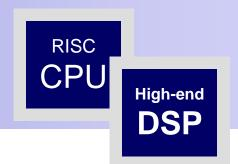
- Product Overview
- Hardware Specification
- LMR(Land-to-Mobile Radio) Service
- RoIP System Message Flow Diagram
- System Interface between LMR gateway and Radio System
- Peer-to-Peer LMR Gateway Service
 - Remote LMR Gateway Service via Internet
 - Local LMR Gateway Service using Dual Radio Interface Module



Product Overview

- Radio over IP Service Support
- Radio Systems(Motorola, etc) are Extended to IP Network
- High Performance RISC & Programmable DSP Architecture
- Two(2) 10/100Mbps Fast Ethernet (IP Share ,etc)
- High Performance LAN-to-LAN Routing Capability
- Two(2) Module Slots for Radio Interface (E&M, etc)
- VoIP Codec: G.711/G.726/G.723/G.729, VAD, etc
- Powerful Network Protocols (PPPoE, DHCP, Static Routing, etc)
- IPv4/IPv6 Dual Stack Support
- SIP/H.323 Dual Concurrent Signaling Protocols
- TLS/SRTP VoIP Secure Protocol Support (AES, 3DES, etc)
- Firmware Upgradeable Architecture
- Advanced Voice QoS Mechanism
- Powerful Web based Management
- RS232C Port Support for Command Line Interface






- RISC Microprocessor Computing Power
- Main Chassis
 - Network Interface
 - Two(2) 10/100Mbps Fast Ethernet
 - One(1) RS-232C Console (RJ45)
 - Two(2) Radio Module Slots for E&M, etc
 - Internal Power Supply





AP-LMR2000 Back Side



Example: AP-RADIO2 E&M Interface Module for Radio Interworking





Example: E&M Interface for Radio Interworking

Lead Name	Pin	Description
E (Ear or Earth)	Pin 7	Signal wire asserted by the router toward the connected device. Typically mapped to the push-to-talk (PTT) lead on the radio.
M (Mouth or Magnet)	Pin 2	Signal wire asserted by the router toward the connected device. Typically mapped to the push-to-talk (PTT) lead on the radio.
SG (Signal Ground)	Pin 8	Used on E&M signaling Types II, III, and IV.
SB (Signal Battery)	Pin 1	Used on E&M signaling Types II, III, and IV.
Two-Wire Mode		
T1/R1 (Tip-1/Ring-1)	Pin 4,5	In two-wire operation, the T1/R1 leads carry the full-duplex audio path.
Four-Wire Mode		
T/R (Tip/Ring)	Pin6,3	In a four-wire operation configuration, this pair of leads carries the audio in from the radio to the router and would typically be connected to the line out or speaker of the radio.
T1/R1 (Tip-1/Ring-1)	Pin5,4	In a four-wire operation configuration, this pair of leads carries the audio out from the router to the radio and would normally be connected to the line in or microphone on the radio



LMR Service

LMR system overview

- A LMR(Land Mobile Radio) system is a collection of portable and stationary radio units designed to communicate with each other.
- LMR is deployed wherever organizations need to have instant communication between geographically dispersed and mobile personnel.
- Typical LMR system users are public safety organizations (ex: police departments, fire departments, etc).
- The systems are extended the range of communications by repeaters.
- The systems are required interoperability with IP network.



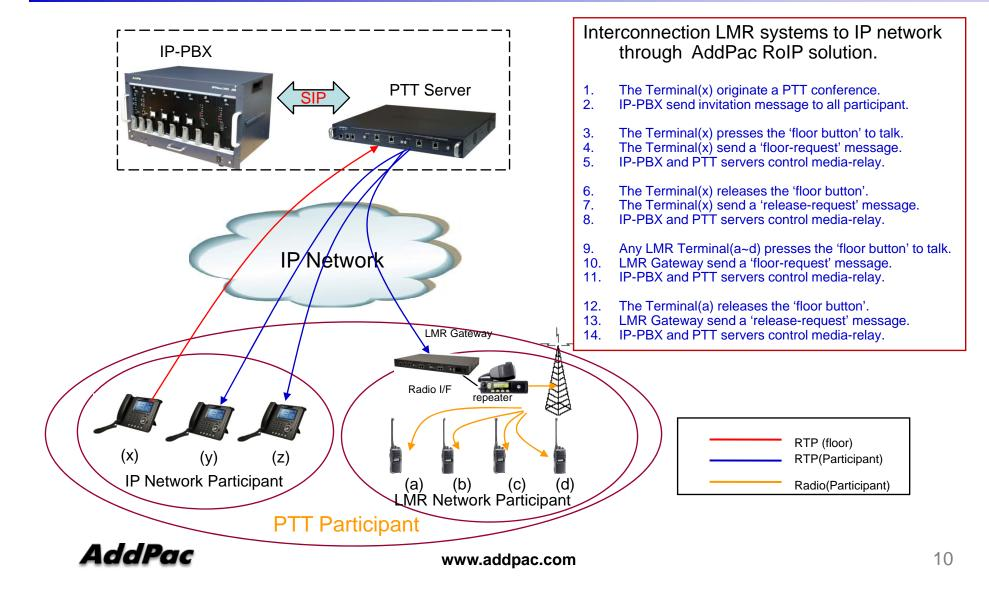
LMR Service

AddPac RoIP Solution Features

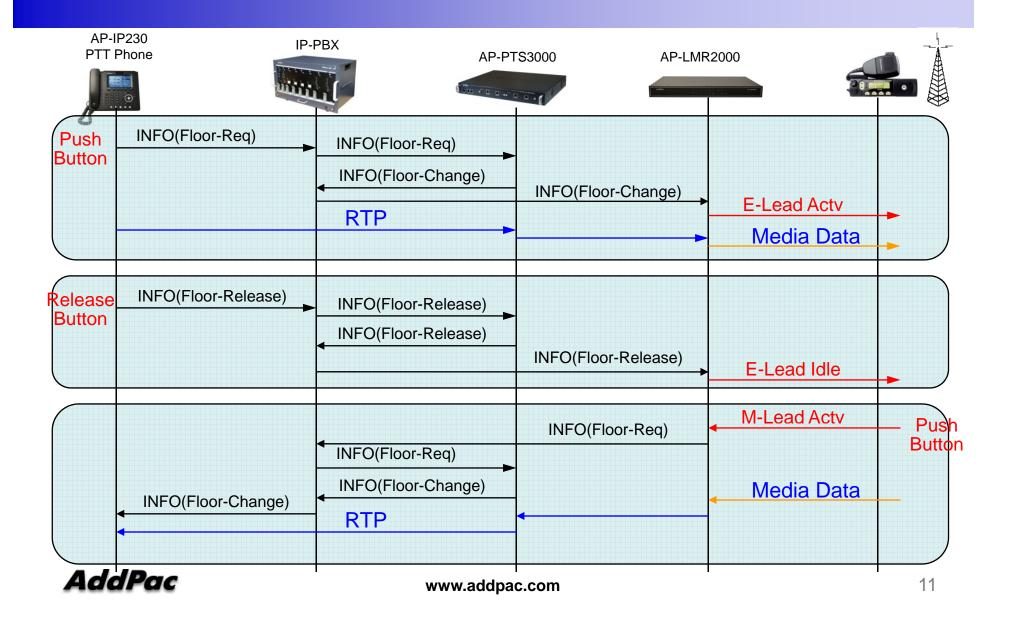
- LMR Gateway(AP-LMR2000) joins the LMR systems to the IP network through open SIP standard and RTP.
- The radios are connected to LMR gateway through AddPac radio interface (reference LMR signal).
- AddPac IP PTT terminals (AP-IP230, AP-IP300 IP Phones, AP-WP100 WiFi-Phone, etc) support the traditional radio user interface(PTT).
- AddPac IP PTT terminals easy PTT group management user interface.
- IP-PBX support call management, PTT group management, PTT control and various additional service.
- PTT Server(AP-PTS3000) support powerful media data relay, broadcasting, multicasting and PTT group management.
- RoIP Solution supports emergency and group PTT service.



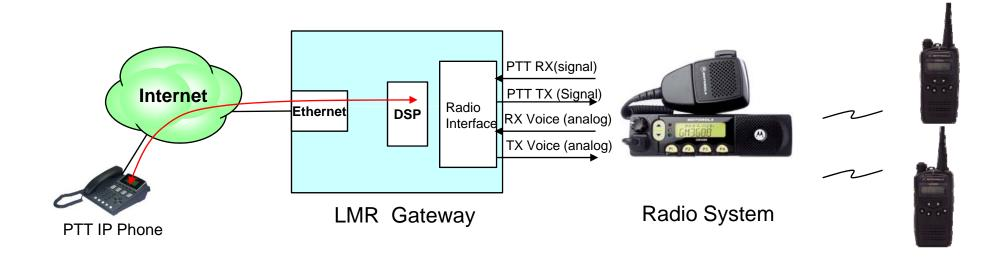
LMR Service Examples



RolP System Message Flow

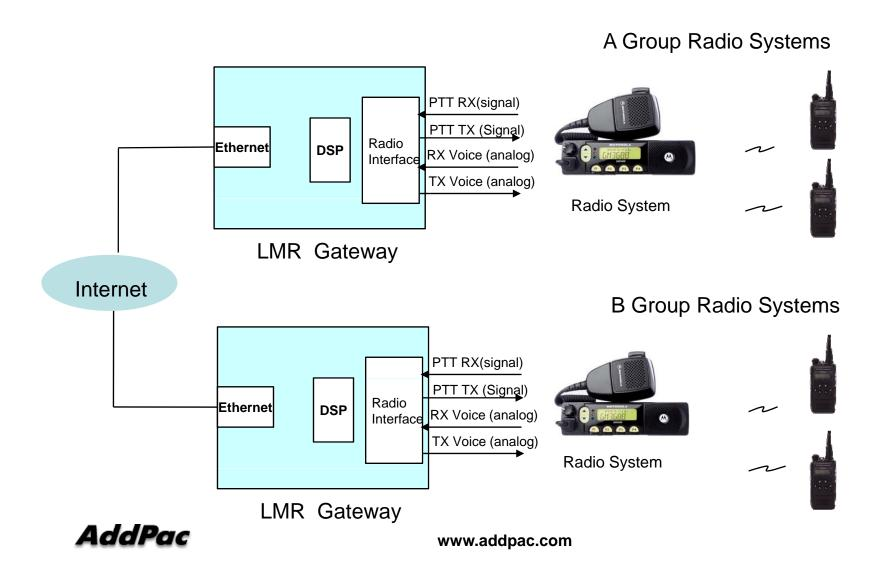


System Interface between LMR Gateway and Radio

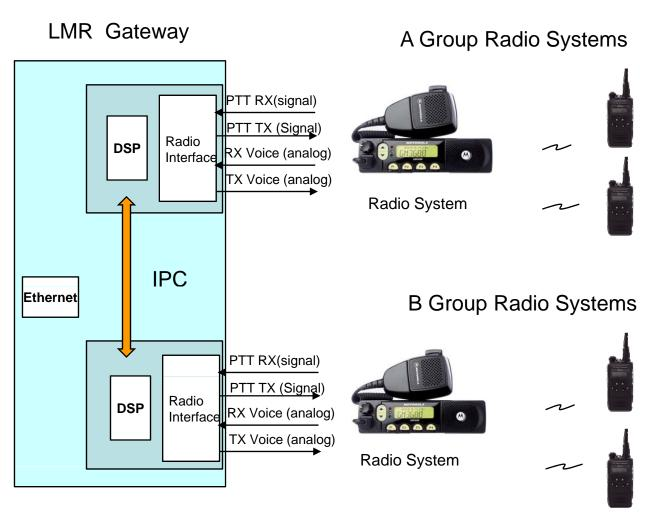




Peer-to-Peer LMR Gateway Service (Remote)



Peer-to-Peer LMR Gateway Service (Local)





Thank you!

AddPac Technology Co., Ltd. Sales and Marketing

Phone +82.2.568.3848 (KOREA) FAX +82.2.568.3847 (KOREA) E-mail sales@addpac.com

