

# AP-SH300 Triple Sensor Smart Hub for Zwave,ZigBee,BLE

High Performance Smart Home Solution for Zigbee/Zwave/BLE Sensors



BLE : Bluetooth Low Energy





AddPac Technology

Sales and Marketing

### Contents

- Product Overview
- Hardware Specification
- APOS Technology
- Network Protocols
- Network Management
- Security Management
- Application Service
- Ordering Information



### Product Overview

AP-SH300 Smart Hub for Zwave, ZigBee, BLE

- Advanced Smart Home Solution
- Zigbee/Zwave/BLE Triple Sensor Interface Support
- Smart IP Routing Service Features for Sensor Network
- Smart Wall Pad Interworking Service Features
- Smart Hub Interworking Support for Third Party
- High Performance RISC Programmable Architecture
- One 10/100Mbps Fast Ethernet
- High Performance LAN-to-Zigbee/Zwave Routing Capability
- Powerful Network Protocols (PPPoE, DHCP, Static Routing, etc)
- Firmware Upgradeable Architecture
- Smart Web based Management
- Light and Compact Design with External Power Supply



## **Product Highlights**

AP-SH300 Smart Hub for Zwave, ZigBee, BLE

#### Powerful Smart Hub for Z sensors, BLE

**Zigbee/Zwave /BLE Triple Sensor Interface Support** 

**Smart Sensor network IP** routing service support

Smart Hub Interworking Service for third party

**APOS**<sup>TM</sup>Technology

**Firmware Upgradeable Architecture** 

Powerful Network Protocol Support Light and Compact Design

High Performance Programmable RISC CPU

Broadband IP Networking With one(1) 10/100Mbps Fast Ethernet

Smart Web Management Support

Powerful Trouble Shooting & Debugging Feature Support

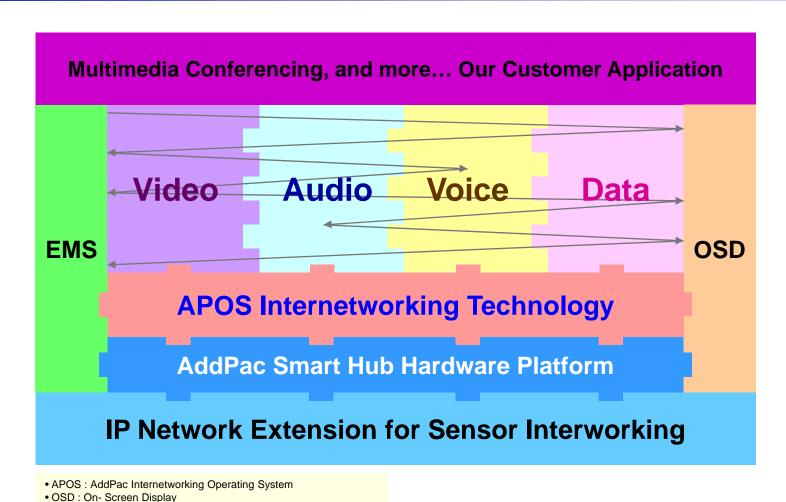


Firmware Upgradable
Architecture
www.addpac.com



## APOS Technology

AP-SH300 Smart Hub for Zwave, ZigBee, BLE





• EMS: Element Management System

AP-SH300 Smart Hub for Zwave, ZigBee, BLE



- RISC Microprocessor Computing Power
- 1-Port Zigbee Interface with External Antenna
- 1-Port Zwave Interface with External Antenna
- 1-Port BLE Interface with External Antenna
- Speaker & Beacon Port
- Network Interface

-One(1) 10/100Mbps Fast Ethernet (RJ45)

- Run LED, LAN LED, Port LEDs
- External Power Supply

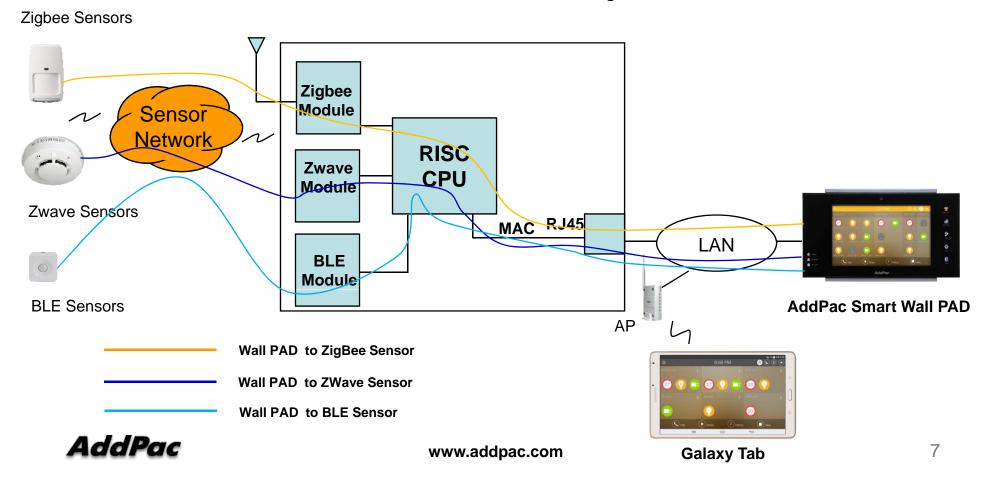


AP-SH300 Smart Hub for Zwave, ZigBee, BLE



#### **Smart Hub Service Diagram**

AP-SH300 Smart Hub Internal H/W Block Diagram




AP-SH300 Smart Hub for Z sensors

AP-SH300 Smart Hub	Basic Specifications
Sensor Interface	One(1)-Port Zigbee Interface
	One(1)-Port Zwave Interface
	One(1)-Port BLE Interface
Zigbee Antenna Interface	External Zigbee Antenna
Zwave Antenna Interface	External Zwave Antenna
BLE Antenna Interface	External BLE Antenna
Ethernet Interface	1-Port 10/100Mbps Ethernet Interface(1 x RJ-45)
Flash Memory	512Mbyte High-speed NAND Flash Memory
Base Memory	128Mbyte High-speed DDR2
Power Requirement	Power Supply Adaptor / VAC 110~220V, 50/60Hz, 5V, 2A
Operating Temperature	0°C ~ 45°C (32 °F ~ 122°F)
Storage Temperature	-40°C ~ 85°C (-40°C ~ 185°F)
Relative Humidity	5% ~ 95% (Non-condensing)
Dimension	142mm x 142mm x 28mm (W x D x H)
Weight (Kg)	0.42Kg



AP-SH300 Smart Hub for Zwave, ZigBee, BLE

#### Network interface Configurations







### Network Protocols

AP-SH300 Smart Hub for Zwave, ZigBee, BLE

#### **Basic Network Protocols**

- ARP, IPv4, TCP, UDP, ICMP, SCTP, IGMP, MLD

#### **Routing Protocol**

- IPv4 : Static

#### **Service Protocol**

- FTP, Telnet, TFTP, DHCP Server/Relay, SNMP Server
- CDP (Cisco Discovery Protocol)
- DNS Resolver, DDNS(nsupdate)
- Bridge
- Syslog

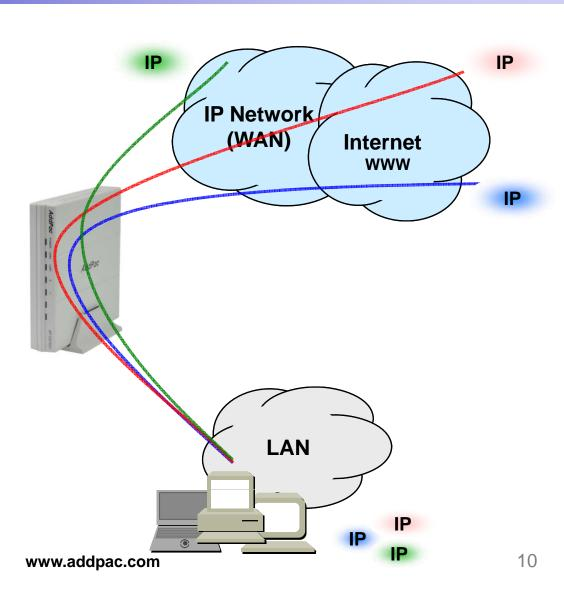
#### **IPv4 Address Configuration**

- Fixed (Static)
- DHCP
- PPPoE

#### **Miscellaneous**

- -Cisco Style CLI
- Standard & Extended IPv4 Access List
- Multi-level User Account Management
- IP accounting
- STUN Client





## Network Management

AP-SH300 Smart Hub for Zwave, ZigBee, BLE

SNMP

Standard Simple Network Management Protocol( SNUP)
 Agent support

- MIB v1 and v2 Support

Web-based Management

- Smart Easy Setup
- Standard Voice Interface
- Standard PSTN Back-up Interface

Watch-dog Function

- Hardware, Software watch-dog services

Remote Management

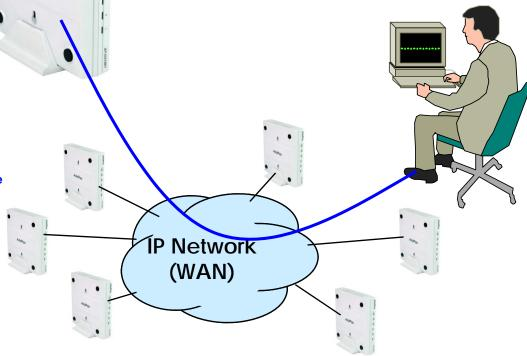
- Telnet
- Rlogin

Auto Upgrade Service

- HTTP server based APOS image and configuration file auto-upgrade support
- Batch Job Function
  - Text based script downloading



AddPac Smart Network Management System

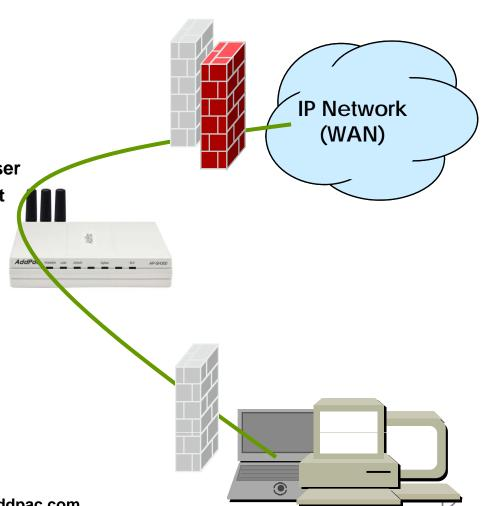




## Security Management

AP-SH300 Smart Hub for Zwave, ZigBee, BLE

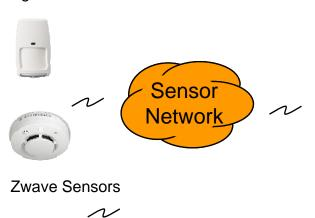
- IP packet filtering
- IP access list
- User authentication function
  - Password Authentication Protocol (PAP)
  - Challenge Handshake Authentication Protocol (CHAP)
- Enable/Disable specific protocols
- Auto-square connect of Telnet session
- Account Management function for multi-level user
- SNMP/TELNET/FTP/HTTP/TFTP port assignment function
- SNMP/TELNET/FTP access list management
- Boot mode security checking function





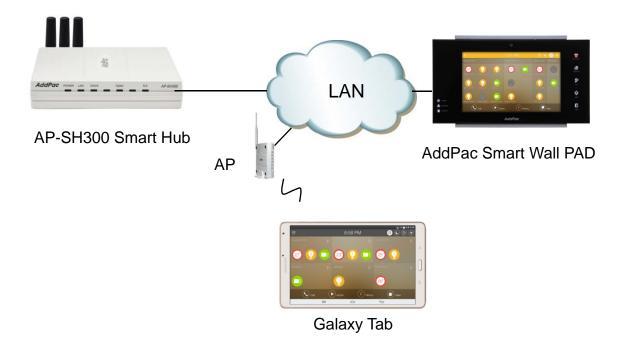
## Standard Application

#### Zigbee Sensors



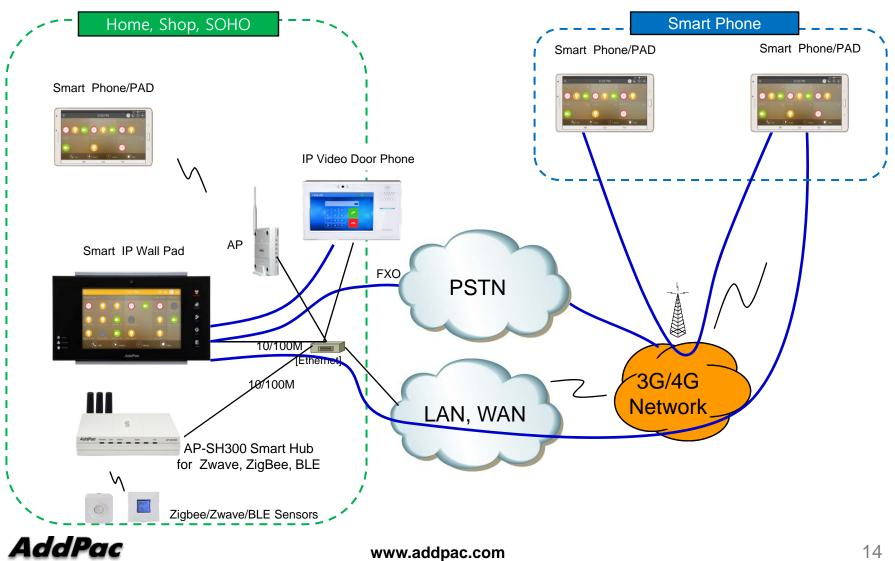


**BLE Sensors** 





## **Standard Application**



## Ordering Information

#### AP-SH300 Triple Sensor Smart Hub Hardware

- AP-SH300 Triple Sensor Smart Hub Main Body
- RISC Microprocessor
- 1-Port ZigBee Interface with external antenna
- 1-Port ZWave Interface with external antenna
- 1-Port BLE Interface with external antenna
- 1-port 10/100Mbps Fast Ethernet(RJ45)
- Including Network Cable, Antenna & Ext. Power Supply, etc.
- Built-in APOS Internetworking Software for AP-SH300
- Including 1 Year Hardware Warranty
- Product Documents
  - Install and Operation Guide (PDF)
- Pricing
  - AddPac Technology Regional Sales Manager
  - Authorized Sales and Marketing Representatives
  - Please Contact www.addpac.com



### **Smart Hub Series**

# Thank you!

AddPac Technology Co., Ltd. Sales and Marketing

Phone +82.2.568.3848 (KOREA) FAX +82.2.568.3847 (KOREA) E-mail sales@addpac.com

