Smart Hub Solution Features for Wireless/Wired Sensor Devices







AddPac Technology

2014, Sales and Marketing

Contents

- Smart Home Equipment Table
- Smart Hub Solution Features (Advantage)
- Smart Hub Equipment Table
- Smart Hub Service Diagram
- Smart Hub Equipment for Sensor Devices
 - AP-SH50 (Zigbee/Zwave)
 - AP-SAH50 (Wired)
 - AP-SHD50 (Zigbee/Zwave, Wired)



Smart Home Equipment Table

Smart Home Products	Description	Model
	Smart Wall PAD	AP-VWP100, AP-VWP90, AP- VWP80
3 • 3 • 5 • 5 • 5 • 5 • 5 • 5 • 5 • 5 •	IP Video Door Phones	AP-VAC20, AP-VAC50, AP- VAC80, AP-VAC150
	IP Video Phone (Bidirectional two-way video)	AP-VP280, AP-VP120, etc
Assiron and an analysis of the same of the	Smart Hub for Zigbee/Zwave Sensors	AP-SH50, AP-SAH50, AP-SHD50
E COST PM	Smart Phone and Tab/Pad Appl.	



Smart Hub Solution Features

- Powerful Standalone Model: Smart Wall Pad or Smart Hub has full capability to provide smart home service to user via intranet or Internet. This model supports internal web server and also supports clone mode service beside standalone mode service.
- Flexible Multi-tenant Condominium Model (Clone Model): Smart Home Server provides
 multi-tenant smart home solution including lobby camera, outdoor camera, and main
 entrance door phone. The Smart Hub for large apartment has minimum resource to LAN
 bridge smart home sensor device to Smart Home Server
- Smart Hub has interface for legacy wired devices and Wireless ZigBee / Z-Wave devices
 - It also support extended long cable antenna interface for enhancing wireless distance and flexible installation spot.(underground, outdoor, etc)
- Support Multiple Smart Hubs for Large Premise
 - A smart home user can install multiple Smart Hubs extending wireless limit.
- Provides Powerful Call Scenarios between SIP terminals.
 - Smart Wall Pad and Smart Hub provides call between SIP video door phone, SIP door phone, Android / I-Phone Smart Home App, PSTN phone, and other subscribers Smart Wall pads.
- Provides Zone based Intuitive UI
 - Zone Summary UI provides intuitive and easy UI for handling alarm and devices.

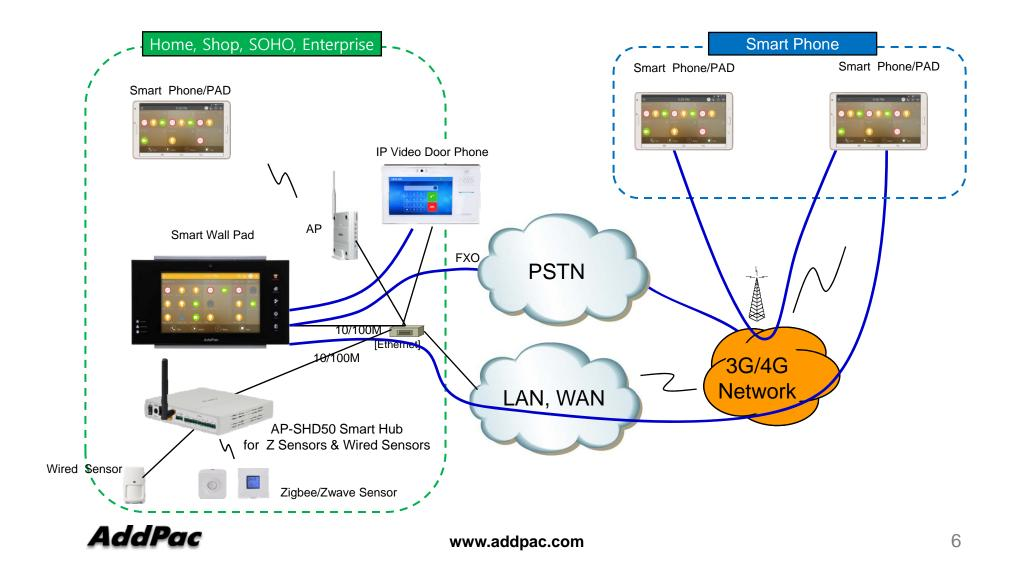


Smart Hub Equipment Comparison Table

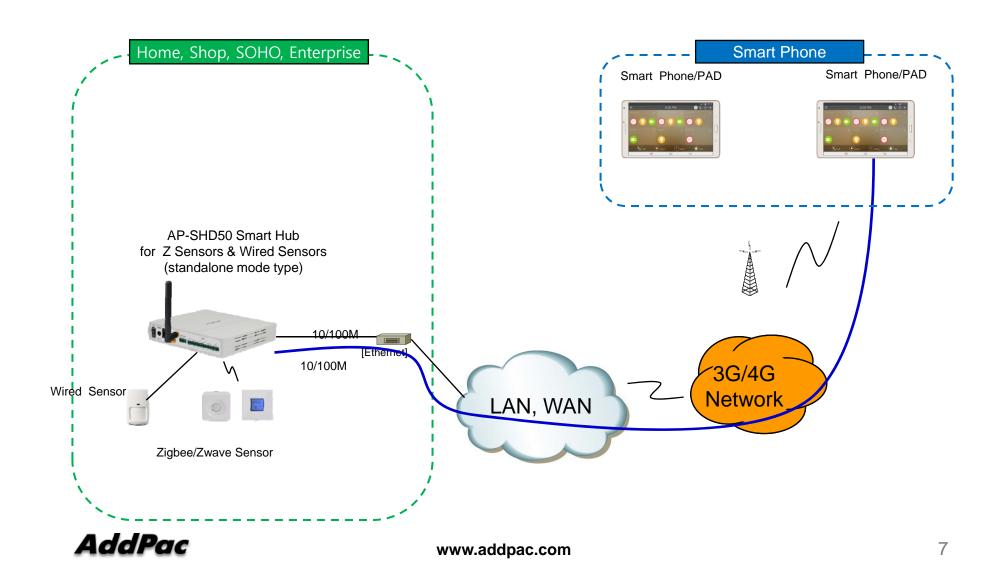
Model	AP-SH50 Addrag was as as and ass. Arces	AP-SAH50	AP-SHD50
Service Features		DESCRIPTION OF THE PROPERTY OF	1.13
Sensor Type	Wireless	Wired	Wireless/Wired
	Zigbee, Zwave		Zigbee, Zwave
Wired Sensor Port	N/A	6-Port	6-Port
Smart Appl. for Phone, PAD	Support	Support	Support
Smart Web Manager	Support	Support	Support
LAN Port	1	1	1
PoE(Option)	Option	Option	Option



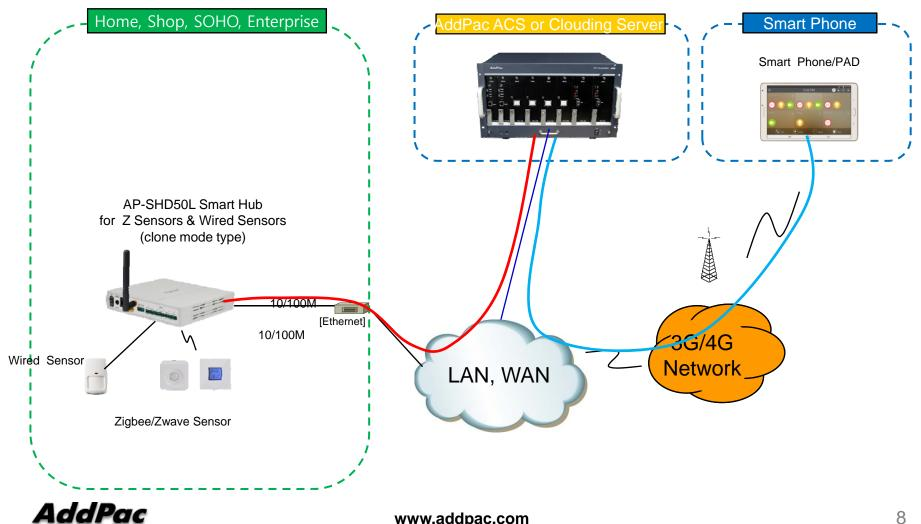
Smart Hub Service Diagram (Smart Home Solution)



Smart Hub Service Diagram (Standalone Type Smart Hub Device)



Smart Hub Service Diagram (Clone Type Smart Hub Device)



Smart Hub Equipment for Sensor Devices



AP-SH50 Smart Hub



Product Overview

AP-SH50 Smart Hub for Z sensors

- Advanced Smart Home Solution
- Zigbee/Zwave Dual Sensor Interface Support
- Smart IP Routing Service Features for Sensor Network
- Smart Wall Pad Interworking Service Features
- Smart Hub Interworking Support for Third Party
- High Performance RISC Programmable Architecture
- One 10/100Mbps Fast Ethernet
- High Performance LAN-to-Zigbee/Zwave Routing Capability
- Powerful Network Protocols (PPPoE, DHCP, Static Routing, etc)
- Firmware Upgradeable Architecture
- Smart Web based Management
- Light and Compact Design with External Power Supply



AP-SH50 Smart Hub for Z sensors

- RISC Microprocessor Computing Power
- 1-Port Zigbee Interface
- 1-Port Zwave Interface
- 1-Port Zigbee Antenna
- 1-Port Zwave Antenna
- Network Interface

-One(1) 10/100Mbps Fast Ethernet (RJ45)

- Run LED, LAN LED, Port LEDs
- External Power Supply



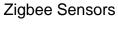


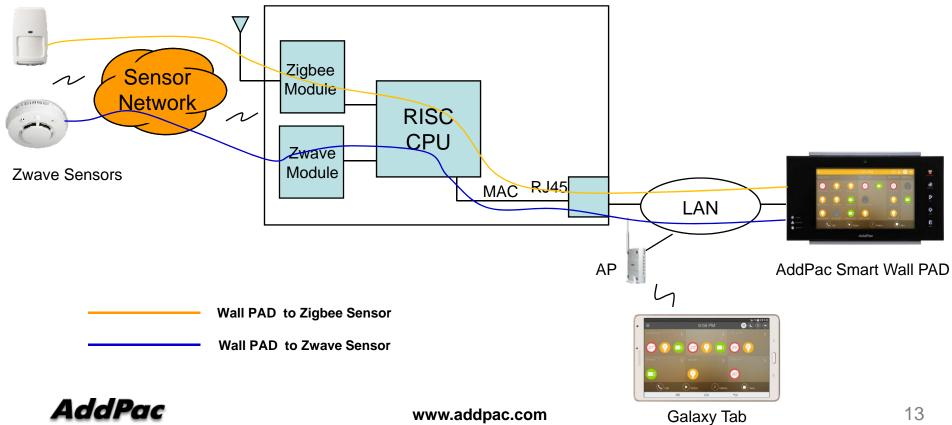
AP-SH50 Smart Hub for Z sensors



Smart Hub Service Diagram


AP-SH50 Smart Hub Internal H/W Block Diagram





AP-SH50 Smart Hub for Z sensors

Network interface Configurations





AP-SAH50 Smart Hub



Product Overview

AP-SAH50 Smart Hub for Legacy Wired Sensors

- Advanced Smart Home Solution
- Legacy Wired Sensor Interface Support
- Smart IP Routing Service Features for Sensor Network
- Smart Wall Pad Interworking Service Features
- Smart Hub Interworking Support for Third Party
- High Performance RISC Programmable Architecture
- One 10/100Mbps Fast Ethernet
- PoE Support : Option
- High Performance LAN-to-Wired Legacy Sensor Routing Capability
- Powerful Network Protocols (PPPoE, DHCP, Static Routing, etc)
- Firmware Upgradeable Architecture
- Smart Web based Management
- Light and Compact Design with External Power Supply



AP-SAH50 Smart Hub for Legacy Wired Sensors

- RISC Microprocessor Computing Power
- 6-Port Wired Sensor
 - Alarm Input
 - Power Output for Sensor Power Supply
- Speaker Port, Beacon Port
- Network Interface

-One(1) 10/100Mbps Fast Ethernet (RJ45)

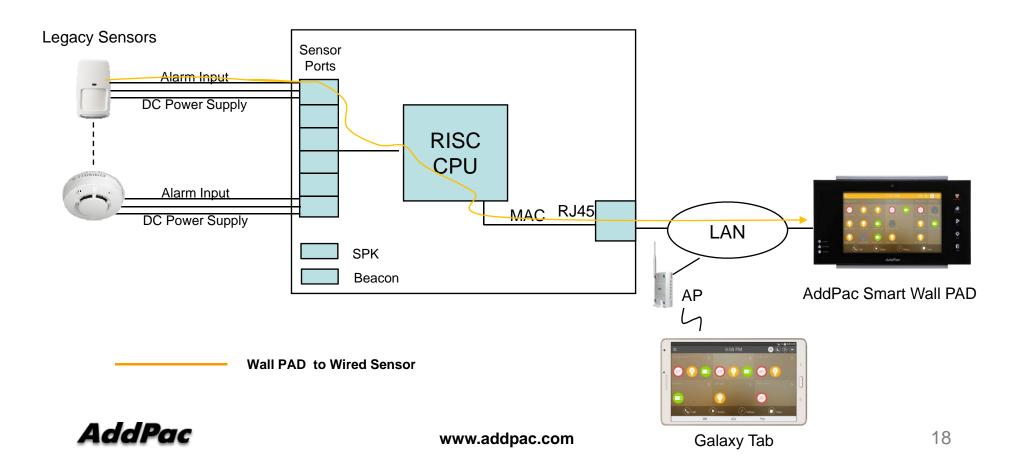
- LAN LED, Sensor Port LED
- External Power Supply
- PoE (Power over Ethernet) : Option



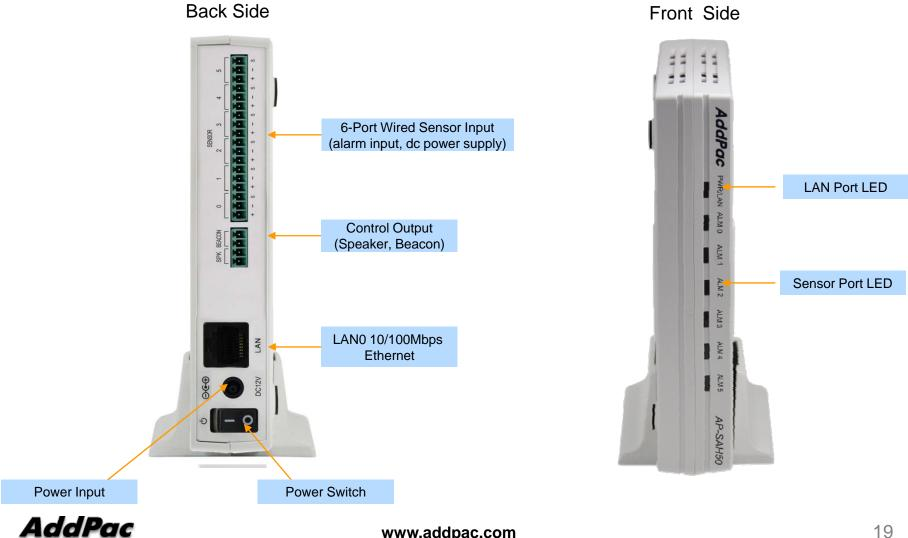
AP-SAH50 Smart Hub for Legacy Wired Sensors

Smart Hub Service Diagram

AP-SH50 Smart Hub Internal H/W Block Diagram



AP-SAH50 Smart Hub for Legacy Wired Sensors



AP-SHD50 Smart Hub



Product Overview

AP-SHD50 Smart Hub for Z Sensors & Wired Sensors

- Advanced Smart Home Solution
- Zigbee/Zwave Dual Sensor Interface Support
- Legacy Wired Sensor Interface Support
- Smart IP Routing Service Features for Sensor Network
- Smart Wall Pad Interworking Service Features
- Smart Hub Interworking Support for Third Party
- High Performance RISC Programmable Architecture
- One 10/100Mbps Fast Ethernet
- PoE Support : Option
- High Performance LAN-to-Zigbee/Zwave Routing Capability
- Powerful Network Protocols (PPPoE, DHCP, Static Routing, etc)
- Firmware Upgradeable Architecture
- Smart Web based Management
- Light and Compact Design with External Power Supply



AP-SHD50 Smart Hub for Z Sensors & Wired Sensors

- RISC Microprocessor Computing Power
- 1-Port Zigbee Interface
- 1-Port Zwave Interface
- 6-Port Wired Sensor
 - Alarm Input
 - Power Output for Sensor Power Supply
- Speaker Port, Beacon Port
- Network Interface

-One(1) 10/100Mbps Fast Ethernet (RJ45)

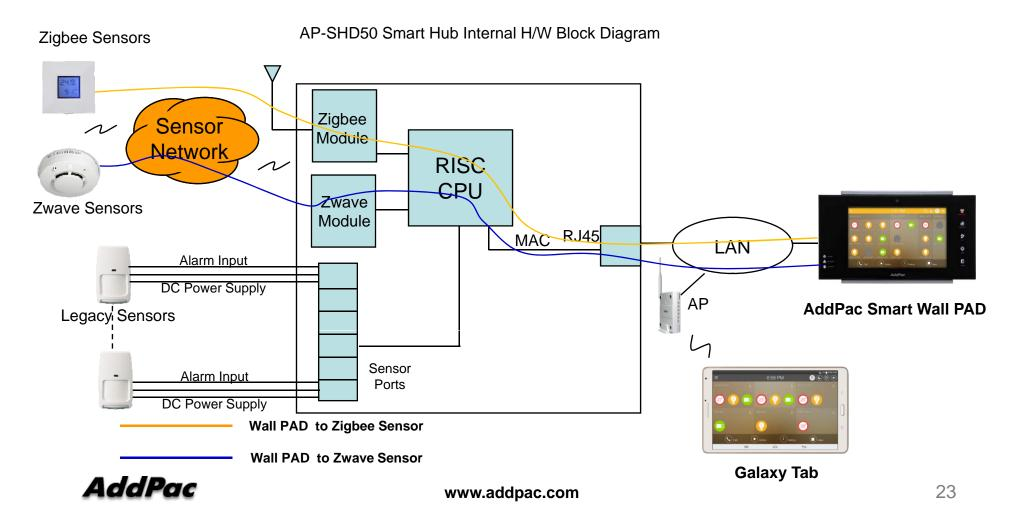
- LAN LED, Port LEDs
- External Power Supply
- PoE (Power over Ethernet) : Option





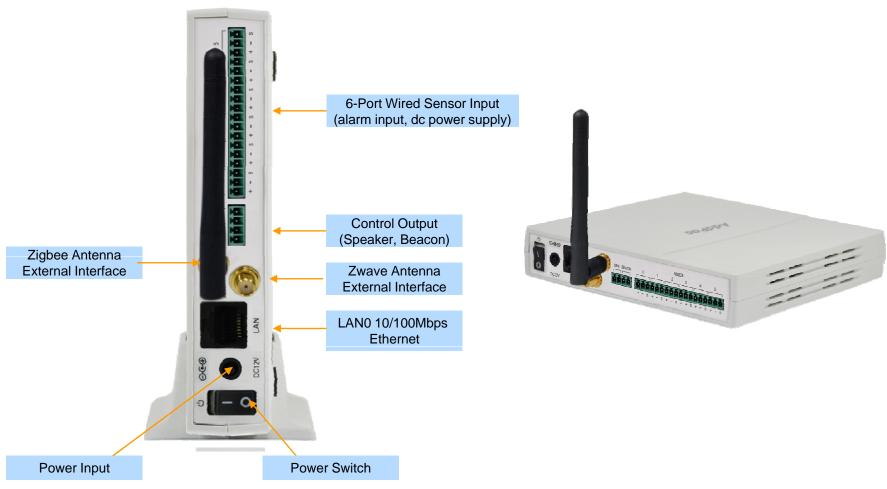
AP-SHD50 Smart Hub for Z Sensors & Wired Sensors

Smart Hub Service Diagram



AP-SHD50 Smart Hub for Z Sensors & Wired Sensors

Network interface Configurations



www.addpac.com

Thank you!

AddPac Technology Co., Ltd. Sales and Marketing

Phone +82.2.568.3848 (KOREA) FAX +82.2.568.3847 (KOREA) E-mail sales@addpac.com

