

# Web Smart Multimedia Manager (WSMM) MCU Built-in Full HD Video Conference Codec

Extensions	💋 Start					
Trunks	Welcome to	AddPac IP-PBX	Unread Alarm Message	0		
PBX Services	🔔 root		O login user authentication failed	2012-06-01 07:51:12		
System Admin	Last Login at Ju	une 08 11:29:56AM (172.16.30.41)				
Summary						
		> Add an User Extension	> Add an Analog Extension	> Add a Conference Room		
etting Started 🚳	Quick Menu	> Add a VolP Trunk	> Add an Outgoing Call Rule	Add an Incoming Call Rule		
Follow Us		Extensions	Terminals			
Linked in						
facebook						
You Tube	M Status					
	0 20 40 60 Registered (2)	Mernory Storage Network	0%         Call Manager         0/100           7%         HCU         0/2           7%         Presence         0/100           Freda         0/100         0/100           Media         0/100         0/100           RpProxy         0/100         0/100	✓ Internal Trunk Gateway (0.0)     ✓ SKN_TG (0.0)     K Dacom_Trunk (0.0)		
	Unregistered (3) Unconfigured (0) Unused license (95)	PXS (1) 0 1	2 3 Et (0) 0 1			
			FXO (1)			
			GSM (2) 0 1 2 3			





#### AddPac Technology

2014, Sales and Marketing

### Contents

- Overview
- System Requirement
- WSMM Login
- Extension Management
- Trunks Management
- PBX Services Management
- System Admin Management
- Video Conference & H.239 Document Sharing Management (40 Page)



### Overview

What`s New in WSMM (Web based Smart Multimedia Manager)

- Simple Menu and Easy Configuration
- Provides Built-In IVR Scenario Editor and Service Configuration
- Provides easy-to-user IP-PBX System API Services and ways to integration with 3<sup>rd</sup> party systems
- Integrated voice line management such as FXS, FXO, E1, GSM, 3G
- User portal to configure personal information, call forwarding
- Diagnostic tool to analyze SIP Call flow, current status and problems for terminal and trunk
- Video Conference & H.239 Document Sharing

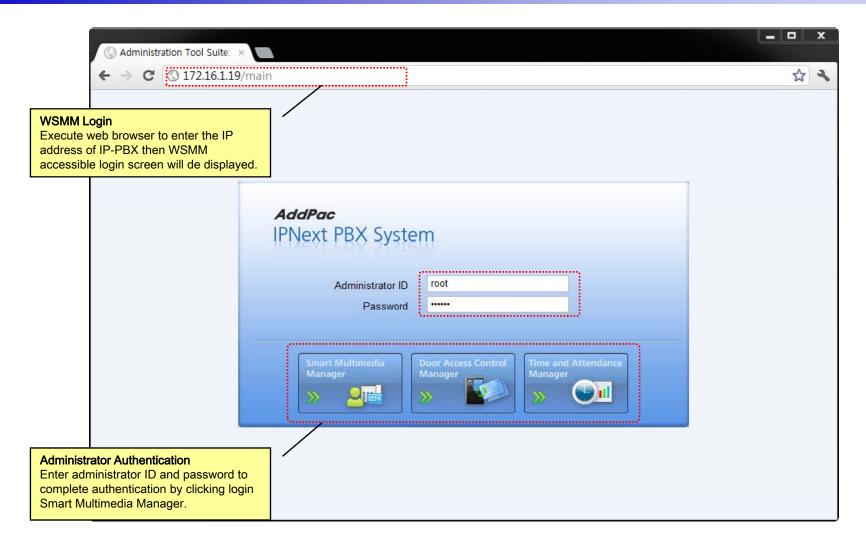


## System Requirement

**WSMM** (Web based Smart Multimedia Manager)

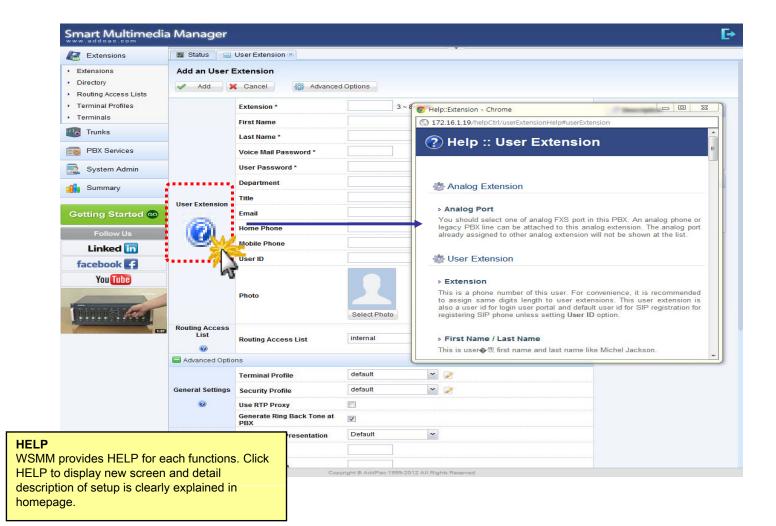
- Windows XP, Vista, Windows 7, Windows Server 2000/2003
- Linux / Unix Platform
- Microsoft Internet Explorer 7.0 / 8.0 / 9.0
- Google Chrome / Mozilla Firefox / Safari / Opera
- Javascript + HTML supported browser (Android, iPhone, iPad,...)













### **Related Links**

Extensions	🔯 Status 🔒 User Extension 🖲								
<ul> <li>Extensions</li> </ul>	Modify the User Extension								
<ul> <li>Directory</li> <li>Routing Access Lists</li> </ul>	🖌 Apply	Cancel 🍪 Advanced	d Options						
Terminal Profiles		Extension *	1009	3 ~ 8 digits			Description		
Terminals		First Name	ByoungGo	00			A user extension is an IP		
Trunks		Last Name *	Choi		]		Phone (SIP / SSCP phone) of soft phone for end user. It is		
PBX Services		Voice Mail Password *			4digits and user potal login		composed of user profile, phone number and terminal		
📃 System Admin		User Password *	1111 root		For SIP registration		belongs to the user.		
Summary		Department			Search		🚜 Related Links		
	User Extension	Title			ex) manager		WSMM User Portal		
Getting Started 60		Email			ex) admin@addpac.com		Routing Access Lists     Terminal Profiles		
Follow Us		Home Phone			ex) 123-456-7890		Security Profiles     Pickup Group		
Linked in		Mobile Phone			ex) 123-456-7890	🖧 Related Links			
facebook 🗗		User ID			SIP registration ID	W Related Liliks			
You Tube						• WSMM User Portal			
	Routing Access	Photo	Select Photo		(Maximum File Size: 100KB)	N 1	4		
The second state of the						Routing Access Liss	<u></u>		
Tunner and T			Select Ph	010		Terminal Profiles	AT .		
137	List	Routing Access List	internal	~		Security Profiles			
	Advanced Optio	ns				Pickup Group			
		Terminal Profile	default	*	] 🖉	••••••	****		
	General Settings	Security Profile default		*					
	0	Use RTP Proxy							
d Links		Back Tone at	V						
ed Links A setup page provides		recontation	Default	~					

IP-PBX by providing link.

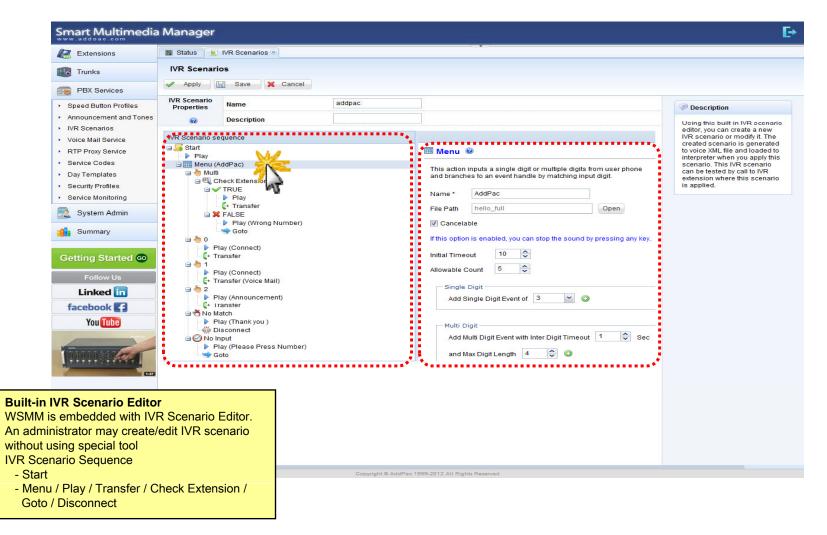


# Diagnostic

Smart Multimedia	Manag	ger		E→
Extensions	📓 Status	🔍 🔍 Terminal Diagnostic 🗷		
<ul> <li>Extensions</li> <li>Directory</li> </ul>	Termina X Canc	-	172.16.18.100)	
Routing Access Lists				
<ul> <li>Terminal Profiles</li> <li>Terminals</li> </ul>		You can check network connect from the terminal by SIP Aware	wity, from PBX to the terminal by Network Connectivity Test and also you can check SIP aw	vareness of the terminal by checking response message
Trunks	Step 1.	Start Network Connectivity	Successfully pinged 172.16.18.100 which is just provisioned to phone.	
PBX Services		1. Network Connectivity Test	Repy from 172.16.18.100: time=100ms loss=0%	© Succeeded
System Admin		2. SIP Aware Test	This phone '172.16.18.100' is successfully responding SIP OPTIONS.	Succeeded
Summary		otherwise the destination could	st call on the diagnostic terminal to some destination number. If this terminal has problem of be mobile or PSTN number. The call trace shows information whether the call is properly to one administrator at some time and simultaneous test call will not be allowed	
Getting Started 🚥		1005	Start Outbound Te	
Follow Us		Outbound Call Test	Make a test call '1000 ucceeded.	Succeeded
Linked in		2012-06-12 20:15:36 devi	iceId: 70 caller: 1009 callee: 1005 Call Test Start.	
facebook		From 1009 (172.16. SIP/2.0 200 OK		
You Tube		To: <s1p:1009@172.16.18. Call-ID: dca3d74f-519d-a CSeq: 11 INVITE</s1p:1009@172.16.18. 	a2e8-80c5-0002a4038e2c@172.16.18.100	
Tinne Mer		Session-Expires: 1800;re User-Agent: AddPac SIP G Contact: sip:1009@172.16 Require: timer Content-Type: applicatio Content-Length: 179	Sateway 5.18.100	
	Step 2.	v=0 o=1009 1339532254 133953 s=AddPac Gateway SDP c=IN IP4 172.16.18.100 t=1339532254 0	32254 IN IP4 172.16.18.100	
		T=1339532254 0		
gnostic		8000/1		
ovides to display termina	I and tru	Ink status (172.16.	18.100:5060)	
ection in IP-PBX		172.16.	17.30:5060;branch=z9hG4bKd84f0b0fa411 172.16.17.30:;tag=d84f0b0fa4	
o 1.		2.16.18.	1/2.10.; tag=dc4fa2c5a4 100>; tag=dc4fa2c5a4 a2e8-80c5-0002a4038e2c@172.16.18.100	
etwork Connection Test IP Aware Test			efresher=uac sateway	
2.		plicatio		
utgoing Call Test		179		
			Copyright © AddPac 1999-2012 All Rights Reserved	

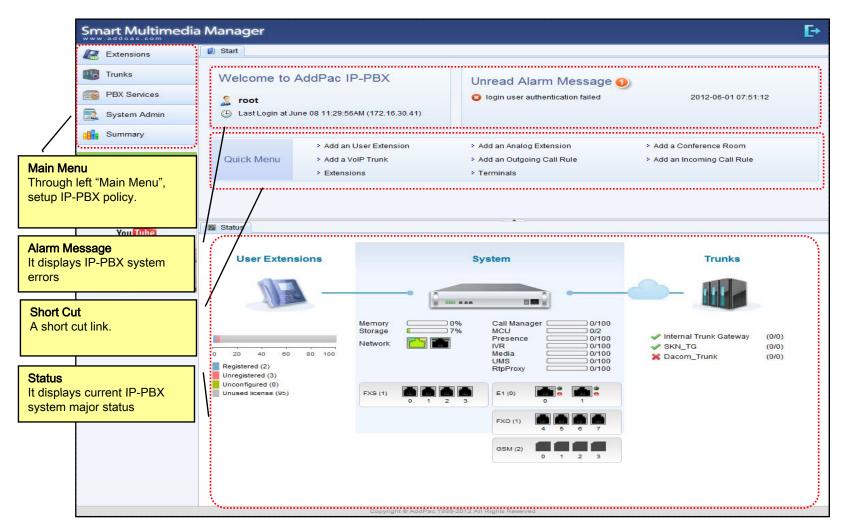


### **Built-in IVR Scenario Editor**

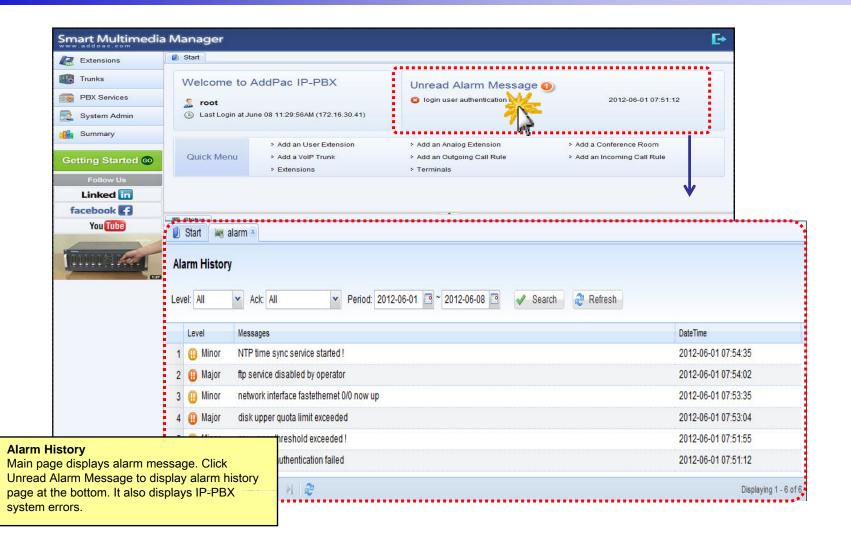




### Main

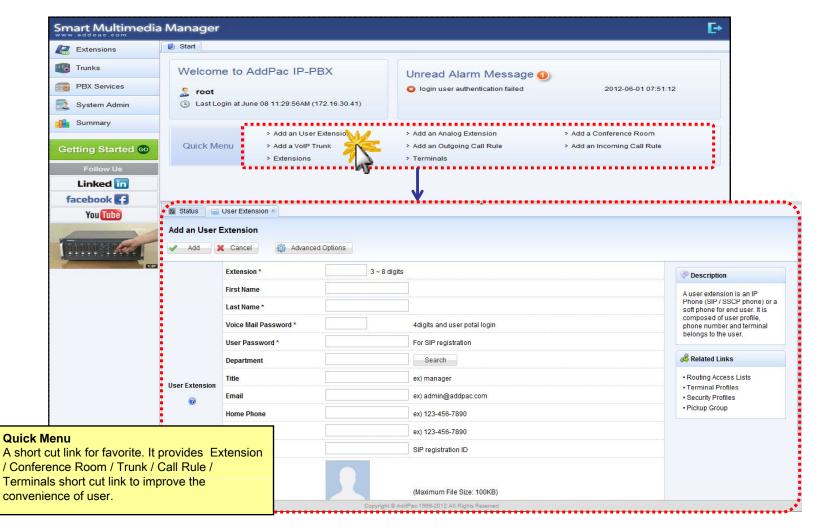


#### Main - Alarm History



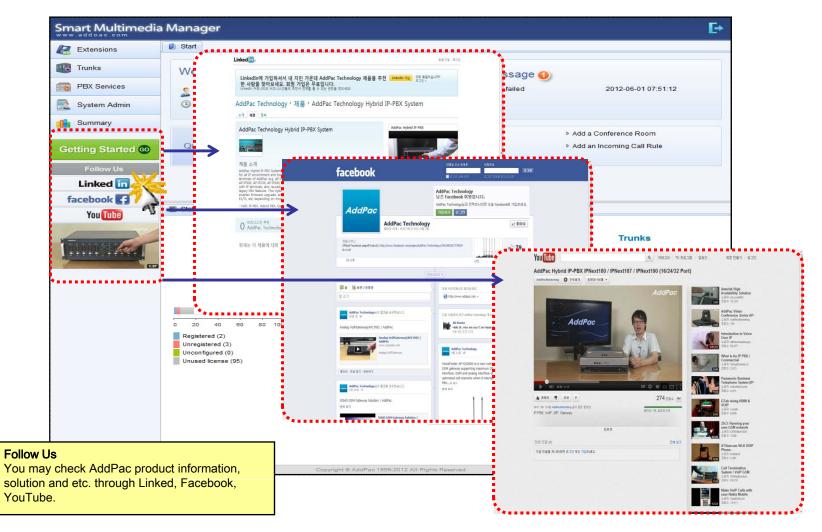


#### Main – Quick Menu



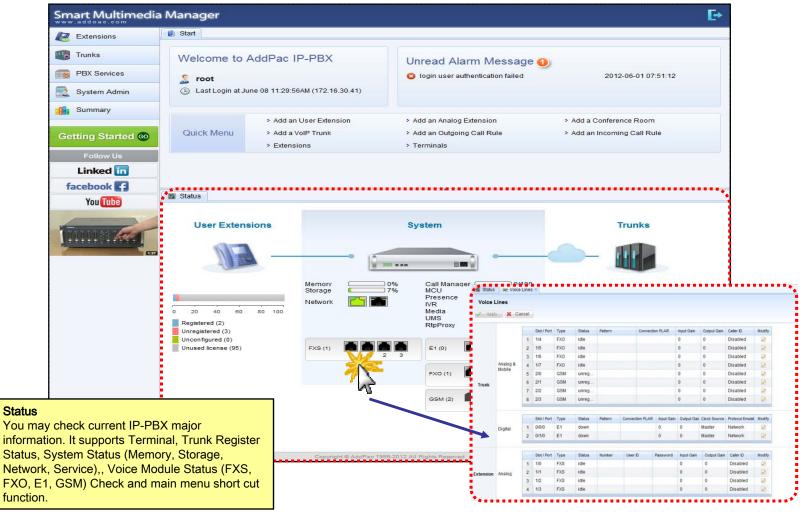


#### Main – Follow Us

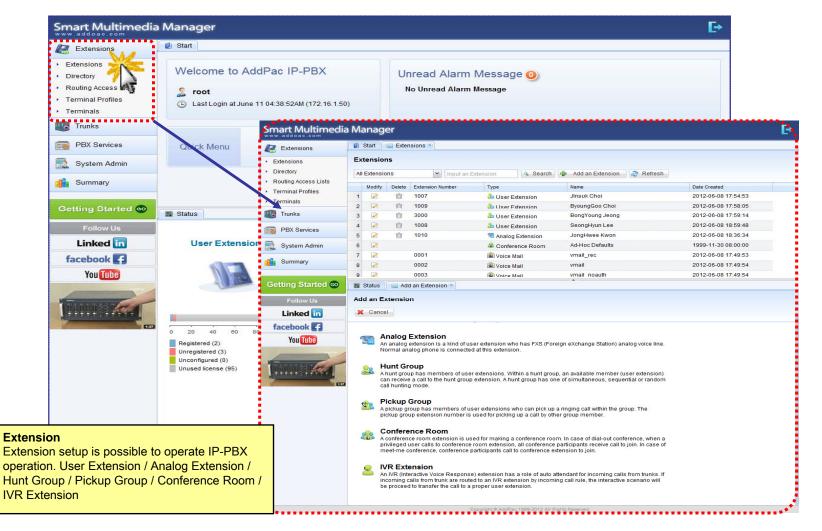




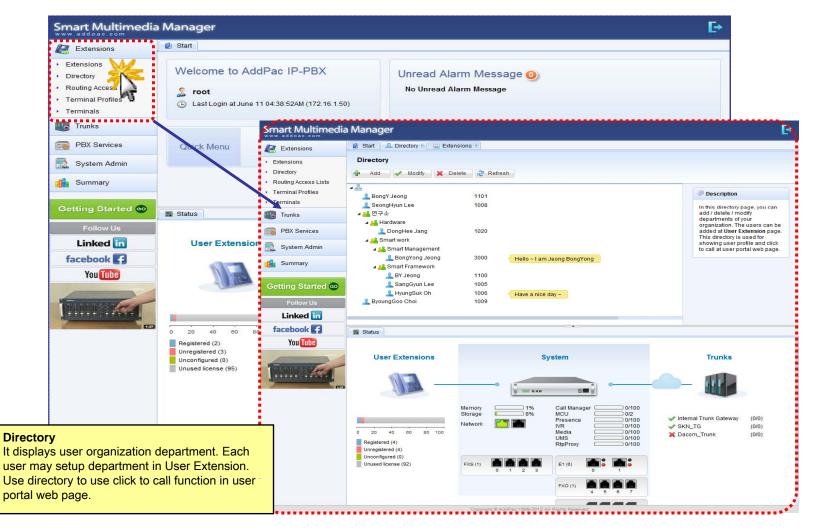
#### Main – Status Monitoring



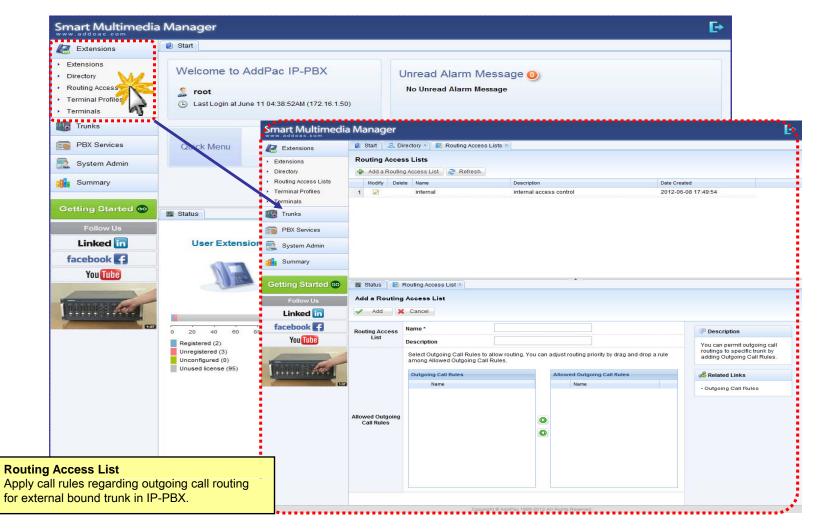
#### **Extension - Extensions**



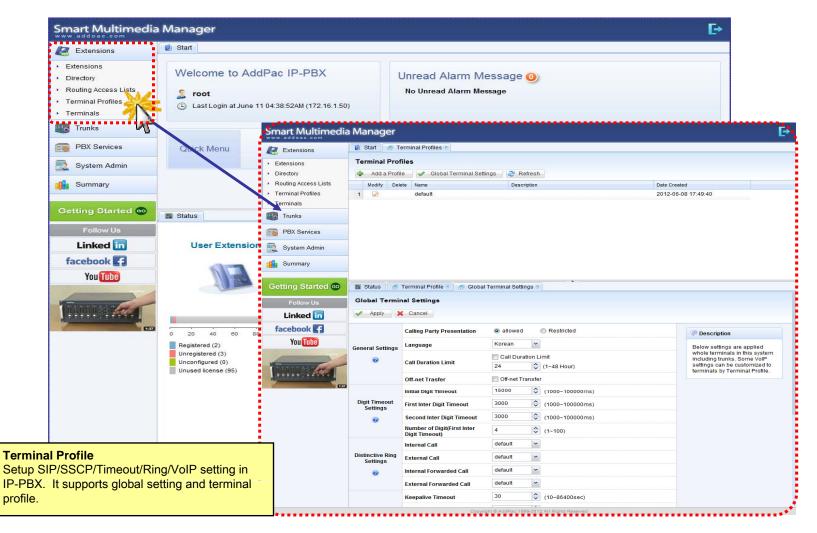
#### **Extension -** Directory



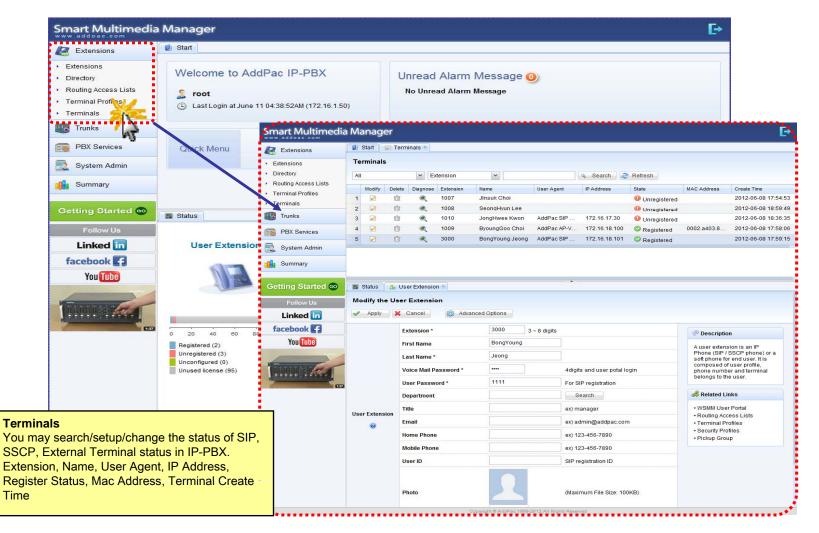
## Extension - Routing Access List



#### **Extension -** Terminal Profile



#### **Extension -** Terminals

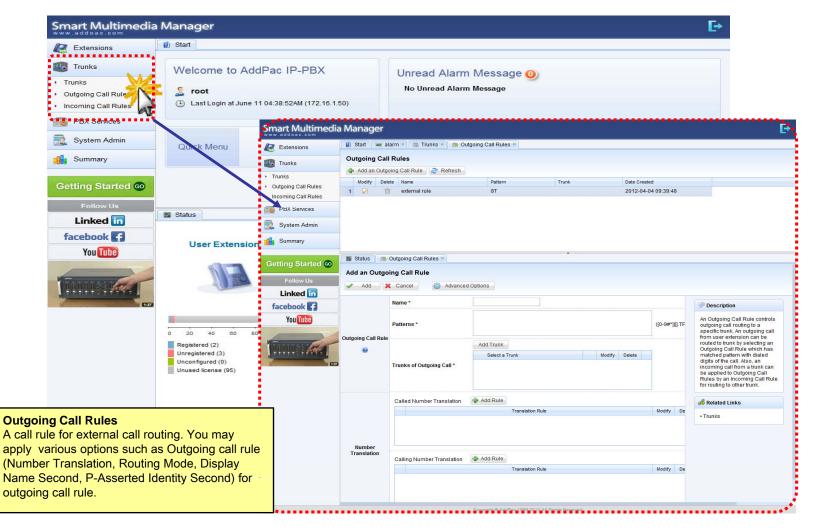


### Trunk - Trunks

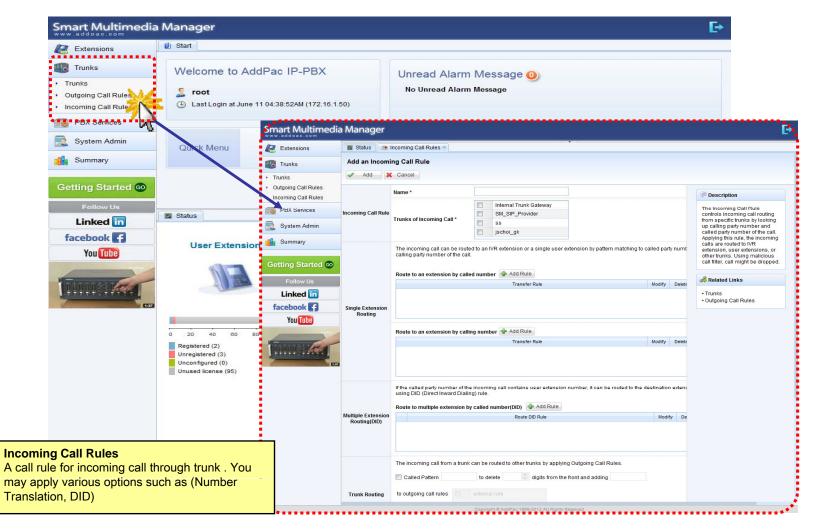
Extensions	Start									
<ul> <li>Trunks</li> <li>Trunks</li> <li>Outgoing Call Rules</li> <li>Incoming Call Rules</li> </ul>	Welcome to Ad	dPac IP-PBX	D)		ead Alarm Messa Unread Alarm Message	ge 🕛				
PBX Services		Smart Multimedi	a Manag	er		•••••	•••••			Ē
System Admin	Quick Menu	Extensions								
Summary		Trunks	Trunks							
		▶ Trunks	All Trunks	T	Add a Trunk		-	News	F	
Getting Started 💿		Outgoing Call Rules     Incoming Call Rules	Modify	Delete Di	agnose Name ( Internal Trunk Gateway	Type VoIP Trunk	IP Address 127.0.0.1	State	Description	Date Created 2012-06-08
Follow Us		PBX Services	2 🖉	Î	Dacom_Trunk	SIP Proxy Server	172.16.19.201	Unregistered		2012-06-08
Linked in	Status	System Admin	3 🌌	Û	C SKN_TG	VoIP Trunk	172.16.19.200	Registered		2012-06-0
facebook 4			-							
You Tube	User Extension	Summary	-							
	-	Getting Started 🚳								
	0 20 40 60 8 Registered (2) Unregistered (3) Unconfigured (0) Unused license (95)	Getting Started CO Follow Us Linked in facebook ? You Tube	S S S S S S S S S S S S S S S S S S S	ol <b>P Trunk</b> his is a gener runk could be -PBX or other <b>CIP Proxy</b> lephone netw	k If CVoIP Trunk which can register to VOIP gateway which has analog F: SIP /14.323 Trunk. Server VoIP service provider who operates vork or mobile network or other VoII. This PBX should register to the S	KS, FXO, E&M line, digita SIP Proxy Server and pr P network. Also, this cou	al E1, T1 line or mobile rovides VoIP service to IId be an IP-PBX who	e GSM line, or public provides SIP	Description Using the trunk extensions in the communicate w users in public network or mob other VoIP netw branches.	iis PBX can vith remote telephone ile network or



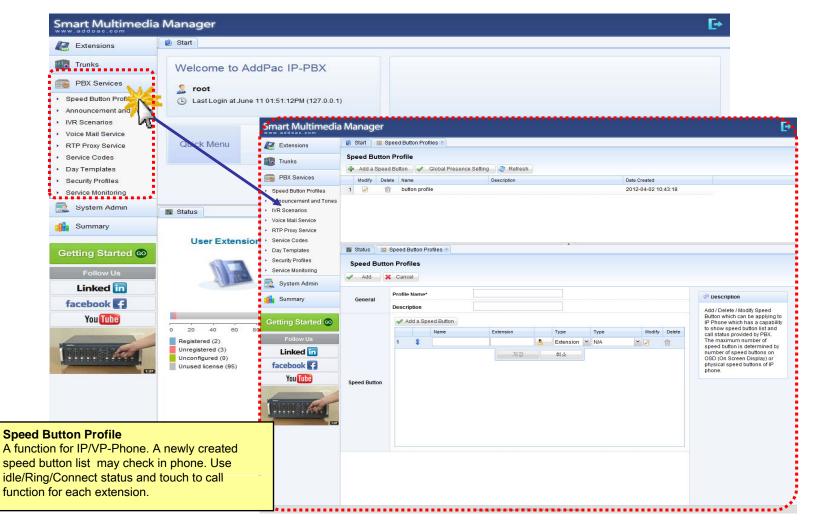
#### Trunk - Outgoing Call Rules



#### Trunk - Incoming Call Rules

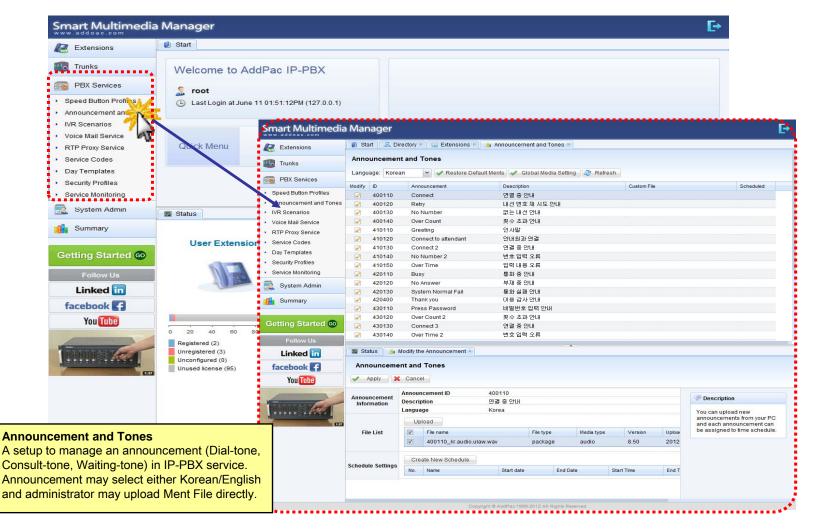


### **PBX Service -** Speed Button Profiles

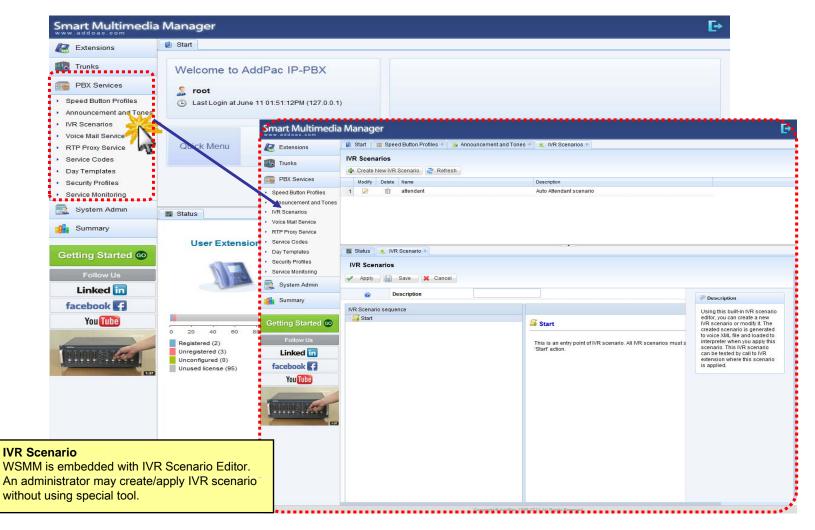




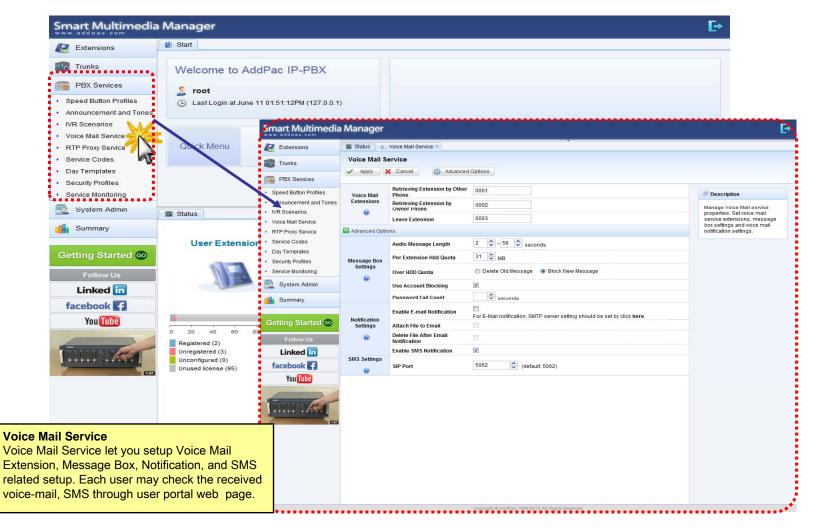
#### **PBX Service -** Announcement and Tones



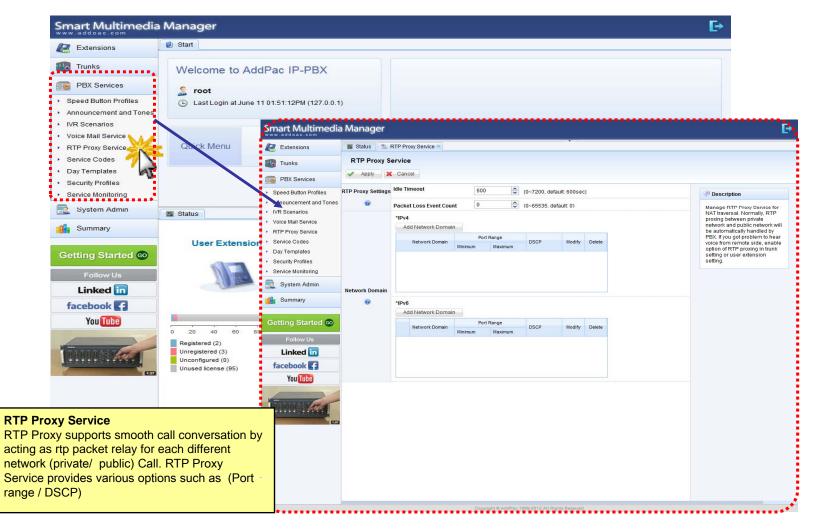
#### **PBX Service -** IVR Scenarios



#### **PBX Service -** Voice Mail Services



#### **PBX Service -** RTP Proxy Service

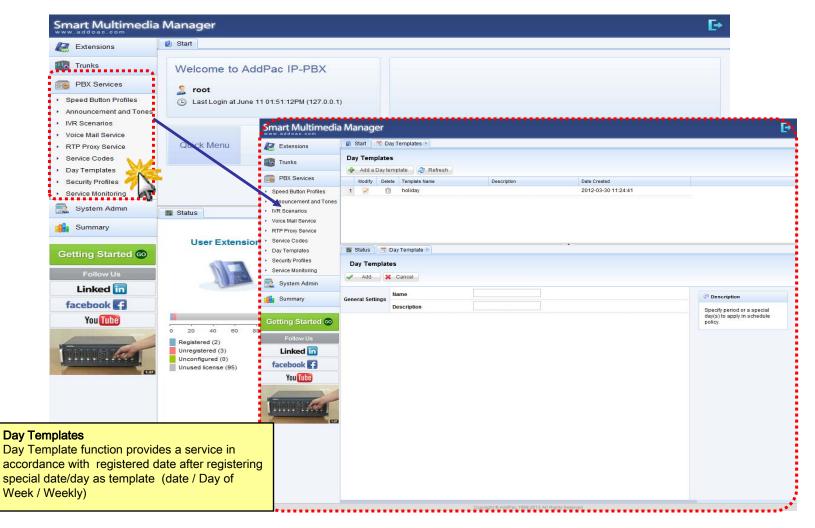




#### PBX Service - Service Codes

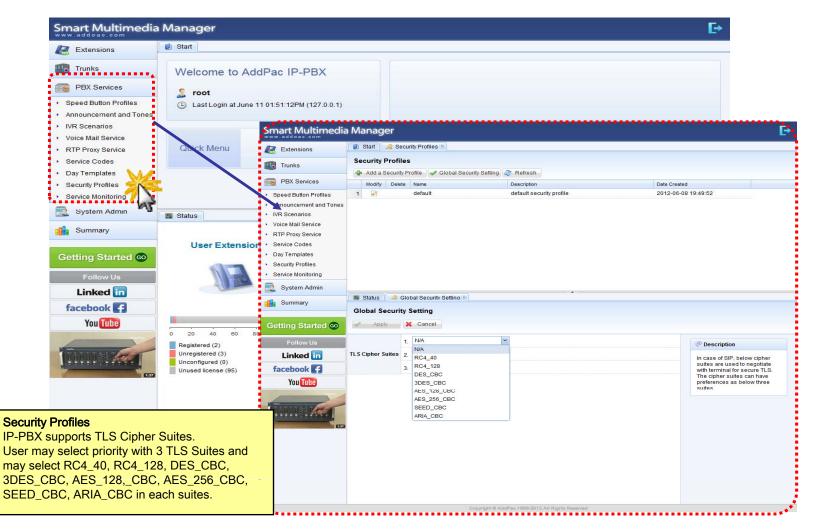
Extensions	1 Start					
Trunks	Welcome to AddPac	IP-PBX				
PBX Services	🤱 root					
<ul> <li>Speed Button Profiles</li> <li>Announcement and Tones</li> </ul>	<ul> <li>Last Login at June 11 01:51:</li> </ul>	12PM (127.0.0.1)				
<ul> <li>IVR Scenarios</li> <li>Voice Mail Service</li> </ul>	Smar	t Multimedia	Manager			
RTP Proxy Service	Quick Menu 🛛 🖉 Ex			RTP Proxy Service 8 Service Codes 8		
<ul> <li>Service Codes</li> </ul>		inks	Service Cod	les		
🕨 Day Templates 🛛 🧏			🖌 Apply 🔰	Cancel		
<ul> <li>Security Profiles</li> </ul>		3X Services		Call Park	* 🗸 9 🛟	
<ul> <li>Service Monitoring</li> </ul>		d Button Profiles uncement and Tones		Call Pickup	• • • •	Description
System Admin		cenarios	General Code	Call Forwarding All Register	* * 3 🗘 2 🗘	The Service code or Feature code is a special digit(#,*)
Summary		Mail Service		Call Forwarding All Activation	* * 3 \$ 4 \$	starting digits for activating a PBX service. Since these services can be activated by
		Proxy Service ce Codes		Call Forwarding All Deactivation	* ~ 3 \$ 5 \$	keypad, the most of analog phone or IP phone can use
Getting Started 💿	USCI Extension		Advanced Optic			code. You can change defau service code to your familiar
		rity Profiles	ratanced opa	Call Reject(Absence) Activation	* ¥ 1 🗘 1 🗘	code.
Follow Us		ce Monitoring		Call Reject(Do Not Disturb) Activation	* * 1 2 2	
Linked in	Sy Sy	rstem Admin		Call Reject Deactivation	* ~ 1 0 0	
facebook	Su	immary		Call Waiting Activation	* ~ 2 0 0	
You Tube	Contin	ng Started 💿		Call Waiting Deactivation	* ~ 2 🗘 1 🗘	
	0 20 40 60 80			Call Forwarding All to Voicemail Register	* 🖌 5 💠 1 💠	
-	Registered (2)	Follow Us		Call Forwarding Busy Register	* 👻 3 🐥 2 🐥	
BURNING BURNE	Unconfigured (0)	inked in		Call Forwarding NoAnswer Register	* 🕶 3 💠 3 🗘	
	Unused license (95) face	ebook 😭		Call Forwarding NotReachable Register	* • 6 \$ 1 \$	
		You Tube		Call Frowarding Cancel	* 🗸 3 🗘 0 🗘	
				Call Forwarding Busy Activation	* 🗸 3 🗘 6 🗘	
	• 1	RUT	Advanced Option	Call Forwarding Busy Deactivation	• • 3 🗘 7 🗘	
aa Cadaa		-		Call Forwarding NoAnswer Activation	* 🖌 3 🔷 8 🗘	
	ce Codes			Call Forwarding NoAnswer Deactivation	* 🖌 3 🔷 9 🗘	
ction to setup additional service phone				Call Forwarding NotReachable Activation	* * 6 \$ 4 \$	
er in IP-PBX. It is a se				Call Frowarding NotReachable Deactivation	* * 6 \$ 5 \$	
onal service in SIP term				CCBS Register	* • 4 0 0	
f and may assign maxin	num of two phone			CCBS Cancel	* * 4 🗘 1 🗘	
ers.				B/D Sconario Forced Selection Enable	* • 7 ^ 7 ^	

#### **PBX Service -** Day Templates



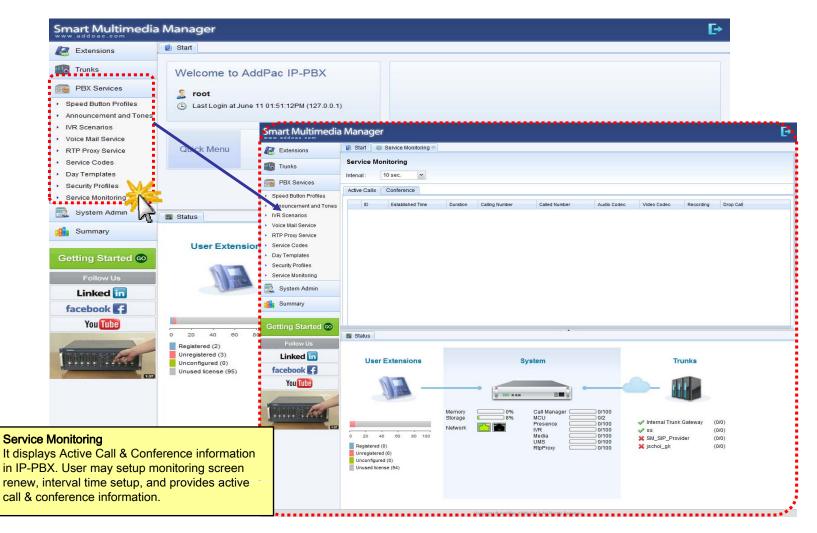


#### **PBX Service -** Security Profiles

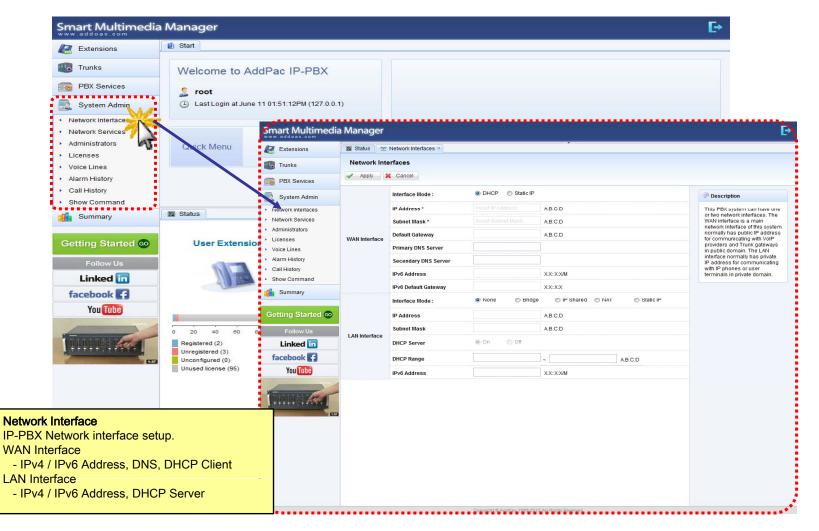




#### **PBX Service -** Service Monitoring

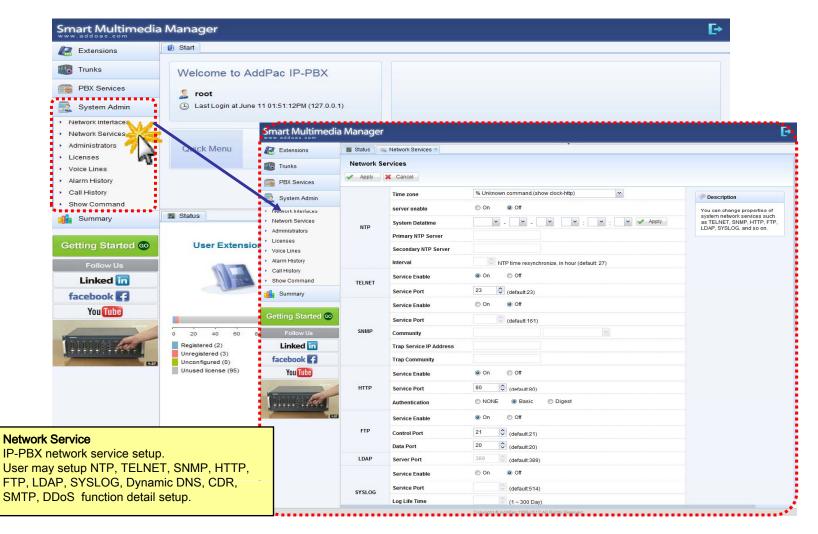


### System Admin - Network Interface

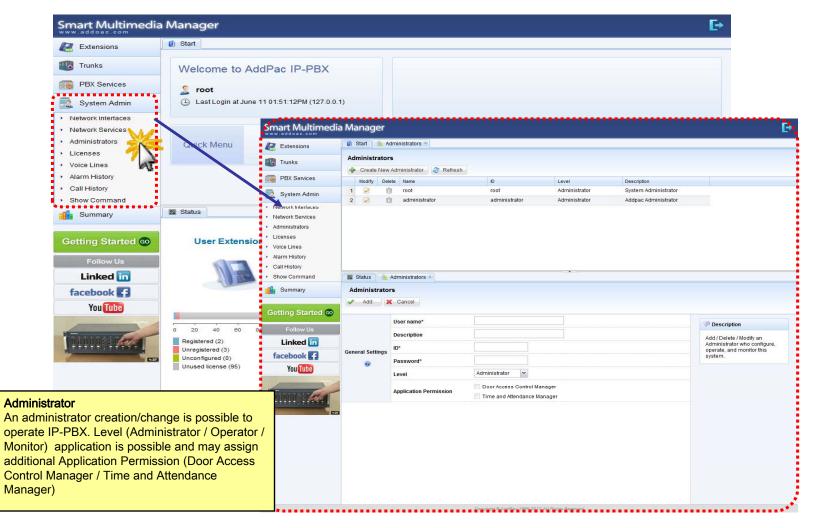




### System Admin - Network Services

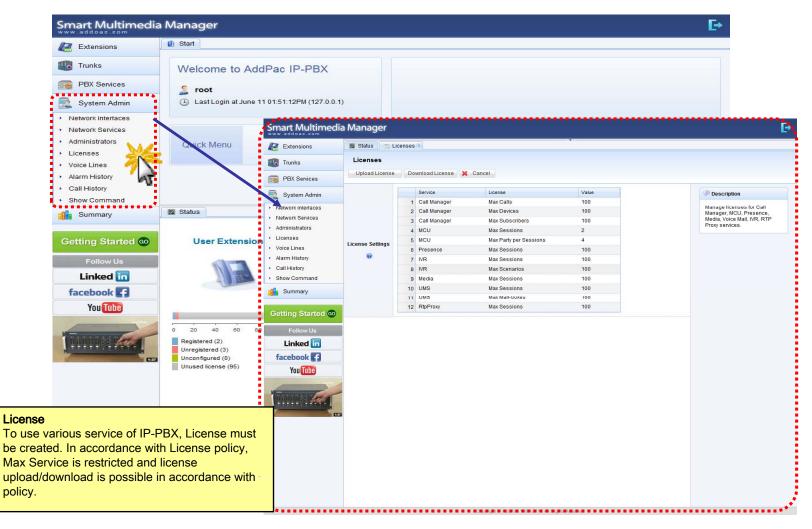


### System Admin - Administrators



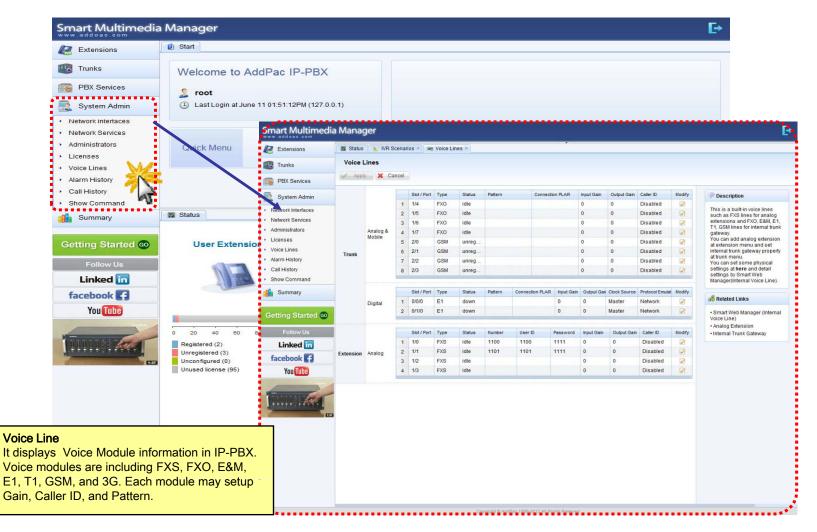


### System Admin - Licenses



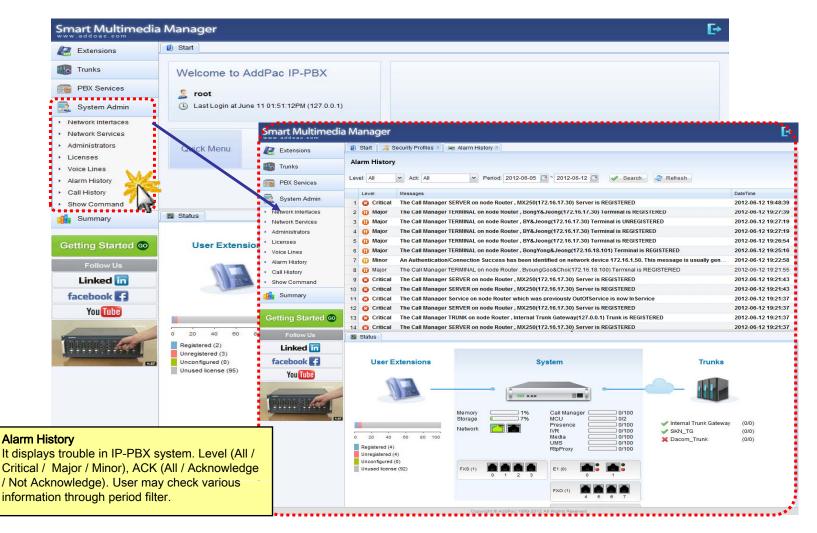


### System Admin - Voice Lines



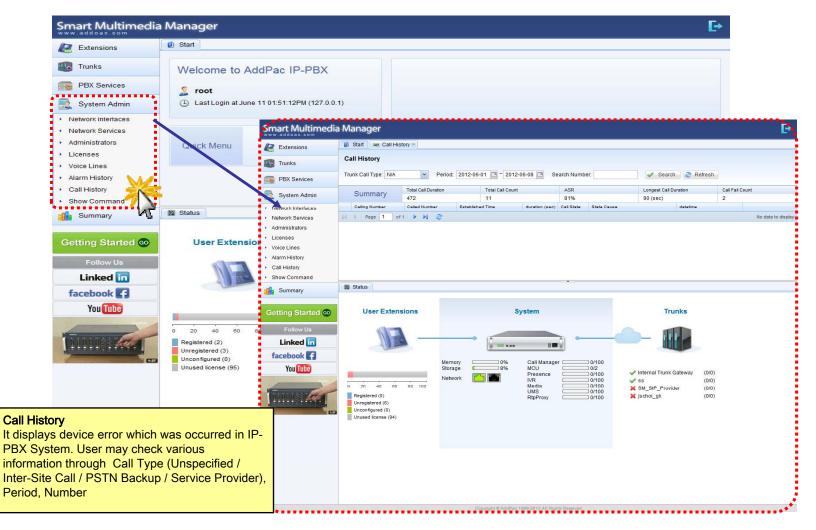


## System Admin - Alarm History



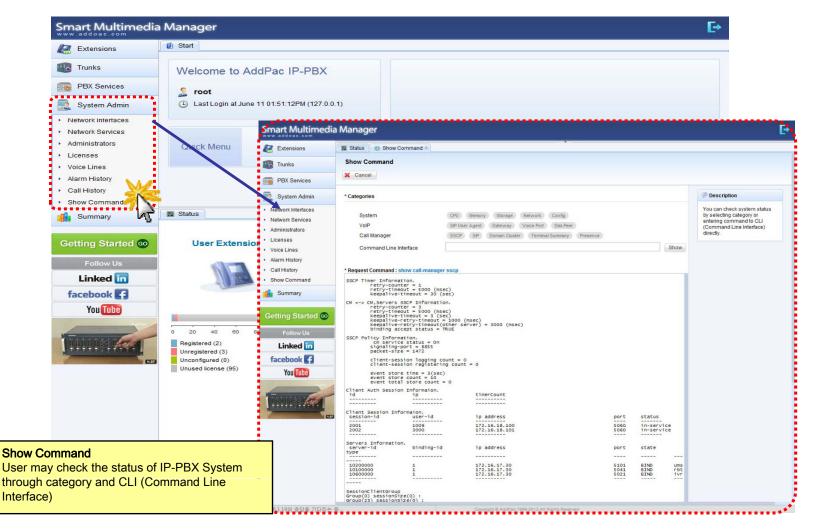
AddPac

## System Admin - Call History



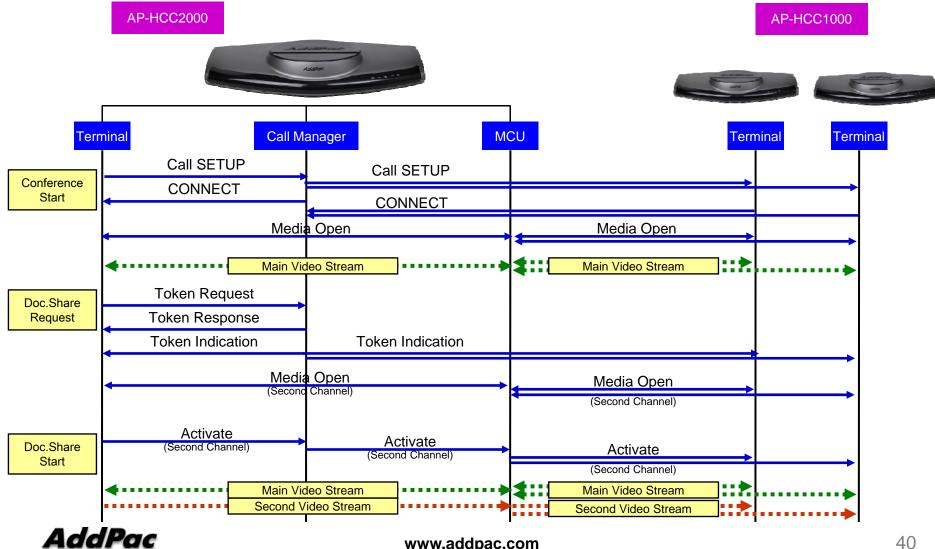
AddPac

### System Admin - Show Command





## **Conference & Doc. Share Call Flow**



#### **Conference -** Create Room 1

Extensions	🔋 🗾 🗾 🗾 🗾 🗾 👔	ж				
	Extensions					
Extensions Directory		tern (			••••	
Partitions	All Extensions	<ul> <li>Input an Extension</li> </ul>	A Search A Adv	anced Search 📲 🚽 Add an Exte	nsion 🥏 Refresh	
Routing Access Lists	Modify Delete User	er Portal Extension Number	Туре	Name	Date Created	
Ferminal Profiles	1 🖉		🎄 Conference Room	Ad-Hoc Defaults	1970-01-16 10:01:34	
erminals	2 📝	0001	🕸 Voice Mail	vmail_rec	1970-01-16 10:01:38	
	3 🧪	0002	🕸 Voice Mail	vmail	1970-01-16 10:01:38	
Trunks	4 🖉	0003	🕸 Voice Mail	vmail_noauth	1970-01-16 10:01:38	
PBX Services						
System Admin						
Servers	👿 Status 📄 Add an Exte	tension 💌				
Advanced	Add an Extension					
Monitoring	X Cancel					
Summary			nodify or delete one or more e	extensions through CSV ( Comma	Separated Values) file. Each CSV file can be created with your	
etting Started 💿	Hunt Group					
ustering Guide 💿		members of user extensions juential or random call huntir	. Within a hunt group, an avail ng mode.	able member (user extension) car	receive a call to the hunt group extension. A hunt group has one of	
	simultaneous, sequ	juential or random call huntir P	ng mode.		receive a call to the hunt group extension. A hunt group has one of oup extension number is used for picking up a call by other group	
rtitioning Guide 💿	Simultaneous, sequestion of the sequence of th	uential or random call huntin p Is members of user extension at of extensions for parking c	ng mode. ns who can pick up a ringing c	call within the group. The pickup gr		
titioning Guide co Linked in acebook <b>f</b>	Simultaneous, sequence of the	p p is members of user extension at of extensions for parking con number. Room nextension is used for making	ng mode. ns who can pick up a ringing c alls. When a user parked an a ng a conference room. The co edule. In case of dial-out part	call within the group. The pickup gr ctive call, an extension in this pool	oup extension number is used for picking up a call by other group	
acebook 🖪	simultañeoùs, sequ Security Seque Security Secur	uential or random call huntin p is members of user extension at of extensions for parking con number. Room extension is used for makin (chair or operator) or by sch ce extension to join to opene n Voice Response) extension	ng mode. ns who can pick up a ringing c alls. When a user parked an a ng a conference room. The coi edule. In case of dial-out parti d conference.	call within the group. The pickup gr ctive call, an extension in this pool nference room can be open by WS cipants, they receive call when co for incoming calls from trunks. If in	oup extension number is used for picking up a call by other group will be assigned. Other user can pick up the parked call using the MM or User Portal web page or by call to conference room number	



## Conference - Create Room 2

Extensions	🕖 Start 🛛 🔂 E	xtensions 🛞											
, Extensions	Extensions												
Directory	All Extensions	All Extensions 💉 Innut an Extension 🗛 Search 🚓 Advanced Search 👍 Add an Extension 🔊 Refresh											
Partitions Routing Access Lists	Status 📄 Add an Extension 🗷 🍙 Conference Room 🗷												
erminal Profiles erminals	Add a Confer	ence Room		Set C	onference Roo	om Numh	or 8 Nor	<b>no</b>					
Trunks	Add 🕻	Cancel 🎲 Advanc	ed Options	Sel C									
	-	Extension *	6000	(2~12 digits)	Check Extension Extension	on number is valid.					Description		
PBX Services	Conference Room	Conference Name *	ConfRoom1								A conference room extension		
System Admin	0	Media Type	🔘 Audio 🛛 🔘	Audio + Video							used for making a conference room. The conference room of		
Servers		Audio Codec	G.711U	~							be open by WSMM or User Portal web page or by call to conference room number by		
Advanced	Default Media	Video Codec	H.264	~							privileged user (chair or operator) or by schedule. In		
Monitoring	Class	Picture Size	1080p (1920*108	0) 🔻							case of dial-out participants, they receive call when conference is opening. In cas		
Summary	. 0	Bandwidth	1024K 💌							of dial-in participants, they h to make a call to conference extension to join to opened			
		Frame Rate	30 fps	~							conference.		
tting Started 💿		Extensions			Participants Members						Related Links		
stering Guide 💿		Extension Numl 🗸	<i>i</i> A	8 <b>5</b>	Extension NL Name	Туре	User Class	Dialing Direction		Position	User Extension		
itioning Guide 💿		Name	Extension		6001 6002	External External	Chair Participant	Dial-out Dial-out	Video Video		Partitions		
					6003	External	Participant	Dial-out	Video		-		
Linked in				Dial-ou	6004	External	Participant	Dial-out	Video				
cebook 😭													
You Tube	Participants			Dial-in				Add Co	onferenc	e parti	cinants		
				0						oo para	olpanio		
				Delete									
1													
		External Phone: 6004			4					_			
				_									



## Conference - Add Gatekeeper 1

Smart Multimedia	Manager							Đ
Extensions	🥑 Start 🛛 🚍 Extensions 🗷 🏫 Trunks 🛪							
Trunks	Trunks	l a Trunk 🔁 Refresh						
<ul> <li>Trunks</li> <li>Outgoing Call Rules</li> </ul>	Modify Delete Diagnose Name	Туре	IP Address	State	Description	Date Created		
<ul> <li>Incoming Call Rules</li> </ul>								
PBX Services								
System Admin								
Servers								
Kanced								
Monitoring	👿 Status 📄 Add an Extension 🖲 💩 C	onference Room 🛪 📄 🕋 Add a Trunk	×					
Summary	Add a Trunk							
Getting Started 60	X Cancel							
Clustering Guide @ Partitioning Guide @ Linked in facebook	E1, T1 line or mobile GSM line, or IF SIP Proxy Server This could be VoIP service provider	an register to this PBX or communicate -PBX or other SIP / H.323 Trunk. who operates SIP Proxy Server and pro er features. This PBX should register to	vides VoIP service to p	ublic telephone n	etwork or mobile network	or other VoIP network. Also, th		Description Using the trunks, user extensions in this PBX can communicate with remote users in public telephone network or mobile network or other VoIP network including branches.
You Tube	H.323 Gatekeeper This could be VoIP service provider be an IP-PBX who provides H.323 C	who operates H.323 Gatekeeper and pr atekeeper features. This PBX should re	rovides VoIP service to gister to the H.323 Gat	public telephone ekeeper for receiv	network or mobile networ ing incoming calls and se	k or other VoIP network. Also, ending outgoing calls.	this could	
	Call Manager Trunk This is a trunk between Call Manage This Call Manager Trunk can be ass	rrs of IPNext PBX. In case of center PBX igned at Call Manager Preferences of a	WSMM, add branch P Device Pool menu.	BXs as this trunk,	and in case of branch PB	X WSMM, add center PBXs as	this trunk.	
		Copyrigh	nt © AddPac 1999-1970 Al	Rights Reserved				Version 1.2.131101

## Conference - Add Gatekeeper 2

	a Manager	xtensions 🗷 🕋 Trunks 🛪							
Z Extensions									
Trunks	Trunks								
Trunks	All Trunks	🖌 🖶 Add a	Trunk 🍣 Refr	esh					
Outgoing Call Rules	Modify D	elete Diagnose Name		Туре	IP Address	State	Description	Date Created	
Incoming Call Rules									
PBX Services	👿 Status  📄	Add an Extension 🗷 🏼 🎄 Con	ference Room 🗷	🕋 Add a Trunk 🗷	💾 H.323 Ga	tekeeper 🗷			
System Admin	Add a H.323 0	Batekeeper							
Servers	🖌 Add	Cancel 🎡 Advanc	ed Options						
0011013					· ·				
Advanced		Name *	Gatekeeper		Se	Gatekeepe	er		Description
Monitoring		Description			use	e local gatel	keeper of HV	C2000	This could be VoIP service
, , , , , , , , , , , , , , , , , , ,		IP Address / Hostname *	172.17.63.56	1719	÷				provider who operates H.323 Gatekeeper and provides VoIF
Summary		Gatekeeper ID							service to public telephone network or mobile network or
tting Started 💿		Secondary IP Address /		1719	<b>.</b>				other VoIP network. Also, this could be an IP-PBX who
	0	Hostname Secondary Gatekeeper ID							provides H.323 Gatekeeper features. This PBX should register to the H.323
ustering Guide 💿		H.323 ID *	Conference						Gatekeeper for receiving incoming calls and sending
rtitioning Guide 💿			Comerence						outgoing calls.
Linked in		H.323 Password							Related Links
acebook 🗗		Register	<b>V</b>						
	Advanced Optic	ons							Outgoing Call Rules     Security Profiles
You Tube		Device Pool	default	▼ 2					Device Pool
		Location	N/A	× 2					Location
ALC NOT		DTMF Relay Mode	RTP-2833	~					
	General Settings	G.729 Codec Variant	Standard	~					
	0	H.245 Tunneling							
		Keep GK on RRJ							
		Network Domain	public	~					
		Use RTP Proxy							
		Call Priority	4						



## Conference - Add Gatekeeper 3

Z Extensions	💋 Start  📄	Extensions 🗷 🕋 Trunks 💌							
Trunks Trunks	Extensions All Extensions	v Input an Ext	ension 🛛 👫 Sea	irch 🛝	Advanced Sea	rch 🛛 🖶 Add an E	ixtension 🏾 ಿ R	tefresh	
Outgoing Call Rules	4	4			1		*	/	
Incoming Call Rules	Ma Status 🗧	Add an Extension 📧 🕋 Ad	d a Trunk 📧 🛗 H.32	3 Gatekee	per				
PBX Services	Add a H.323	Gatekeeper							
System Admin	Add	🗙 Cancel 🎆 Advan	ced Options						
Servers	0	Purpose of Trunking	Inter-Site Call	~					Description
Advanced		Do Not Generate CDR							
•			Add 🖌						This could be VoIP service provider who operates H.323
Monitoring			Modify D	lete Pre	fix Number				Gatekeeper and provides Vol service to public telephone network or mobile network or
Summary		Tech Prefix							other VoIP network. Also, this could be an IP-PBX who
						Registe	ar Confere	ence Room to GK	provides H.323 Gatekeeper features. This PBX should
etting Started 💿						regist			register to the H.323 Gatekeeper for receiving
lustering Guide 😡									incoming calls and sending outgoing calls.
artitioning Guide 💿		All Available Extensions		¥ð	Register Exte	Name	Туре		Related Links
Linked in		Extension Name	Туре		6000	ConfRoom1	conference		Outgoing Call Rules
facebook 🖪	Register								Security Profiles
You Tube	Extensions								Device Pool     Location
	-			0					
				0					
	2								

## Conference – Outgoing Call Rules

Extensions	🕖 Start 🛛 🔂 E	xtensions 🛪 🕋 Trunks 🛪	🐏 Outgoing Call Rules 🛪 🧴 🙍	Incoming Call Rules 🛎			
Trunks	Outgoing Call	l Rules					
	👍 Add an Outgo	oing Call Rule 🛛 🍣 Refresh					
unks utgoing Call Rules	Modify De	elete Name	Pattern	Trunk	Date Created		
coming Call Rules							
PBX Services							
System Admin	🕎 Status 📄	Add an Extension 🗷 🕋 Add	a Trunk 🗷 🕋 Outgoing Call	Rules 🗵	~ <b>.</b>		
Servers	Add an Outgo	oing Call Rule					
Advanced	🖌 Add 🎽	Cancel 🄯 Advance	ed Options				
Monitoring		Name *	Out_Rule				Description
Summary		Patterns *	600.		([0-9#*] [].TF;)		An Outgoing Call Rule contro outgoing call routing to a specific trunk. An outgoing ca
ting Started 💿	Outgoing Call Rule						from user extension can be
stering Guide co	0		Add Trunk				routed to trunk by selecting an Outgoing Call Rule which has matched pattern with dialed
		Trunks of Outgoing Call		ect a Trunk tekeeper	1		digits of the call. Also, an
tioning Guide 💿		Trunks of Outgoing Call	1 🖉 🛛 0a	ercepei	•		incoming call from a trunk ca be applied to Outgoing Call
Linked in							Rules by an Incoming Call Ru for routing to other trunk.
cebook 🖪		Called Number Translation	Add Rule		•••••		🚜 Related Links
You Tube		Modify Delete		Translation Rule	Set Outgoing Ca	Ill Rule to GK	Trunks
	Number Translation						
	2	Calling Number Translation	Add Rule				
		Modify Delete		Translation Rule			
	Advanced Optio	_L					



## Conference – Incoming Call Rules

Extensions	🕖 Start 🛛 🔂 E	Extensions 🛎 👔 Trunks 🛎 👔	🧕 Outgoing Call Rules 📧 🛛 🕋 I	Incoming Call Rules 🗷	
Trunks	Incoming Cal	l Rules			
Trunks Outgoing Call Rules	🗾 Status 🔛	Add an Extension 🗴 📄 Add	a Trunk 🗵 🕋 Incoming Call Ri		
Incoming Call Rules	Add an Incom	ning Call Rule			
PBX Services	Add 3	K Cancel		•••••	
System Admin		Name *	In_Rule		Description
Servers	Incoming Call Rule	Trunks of Incoming Call *	Gatekeeper	Set Incoming Call Rule From GK	The Incoming Call Rule controls incoming call routing from specific trunks by looking
Advanced					up calling party number and called party number of the call. Applying this rule, the incomin
Monitoring		The incoming call can be row	ed to an IVR extension or a single	e user extension by pattern matching to called party number or	calls are routed to IVR extension, user extensions, or
Summary		calling party number of the ca	II.	e dell'exempler dy patern matering le cance party number of	other trunks. Using malicious call filter, call might be dropped
Setting Started 💿		Route to an extension by ca	led number 🜵 Add Rule		Related Links
		Modify Delete		Transfer Rule	Trunks
Clustering Guide 💿					Outgoing Call Rules
Partitioning Guide 💿	Single Extension Routing				
Linked in	0				
facebook 🖪		Route to an extension by ca	ling number 🜵 Add Rule		
You Tube		Modify Delete		Transfer Rule	
and the second second					
	57 77	If the called party number of the DID (Direct Inward Dialing) ru		tension number, it can be routed to the destination extension using	
	Multiple Extension	Route to multiple extension	by called number(DID) 🖶 Add	Rule	
	Routing(DID)	Modify Delete		Route DID Rule	
	0	1 Calling number pattern	T and called number p	Update Cancel	
				Gatekeeper	



# Thank you!

#### AddPac Technology Co., Ltd. Sales and Marketing

Phone +82.2.568.3848 (KOREA) FAX +82.2.568.3847 (KOREA) E-mail : sales@addpac.com

