#### Smart Web Manager for AP-ACS1000 Door Access Control System

lome	User and Terminal 👻	Access Control +	Card +	Log and Report +	
Wek	come to AddPac Technology	Door Access Contro	l System.		
				tem to manage the door access and acces	
exec	ute applicable features through	each menu below and	d detail configurat	tion can be accessible from each menu in t	upper menu.
	Import User and Termina	Term	iinal Sync.	Register a Card	Event Log
				HEN	
	Import user and terminal list from IP-Next system to use for	Synchronize u	user, access group policy with	Register a new card to access terminal.	Search event log who accessed terminal and what system
	Door Access Control System (DACS).	specified term	ninal(s).		logged with various search condition.



#### AddPac Technology

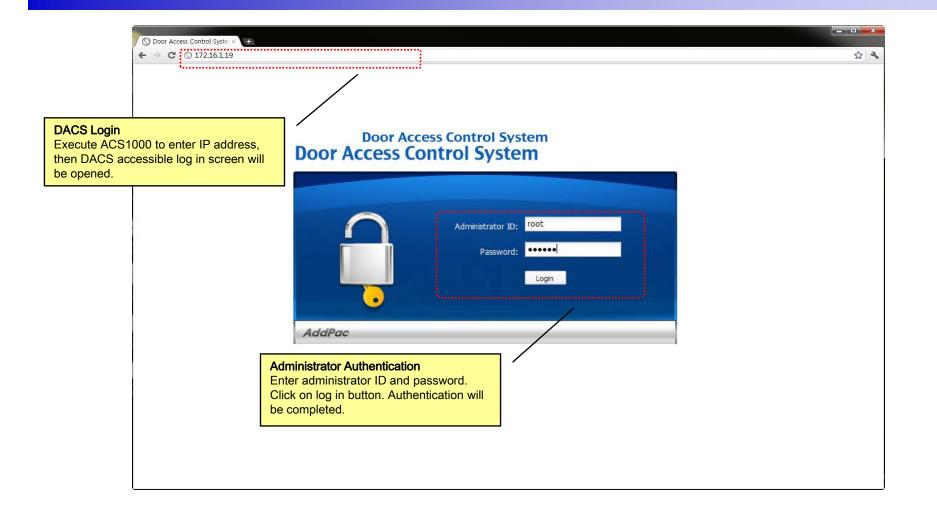
Sales and Marketing

#### Contents

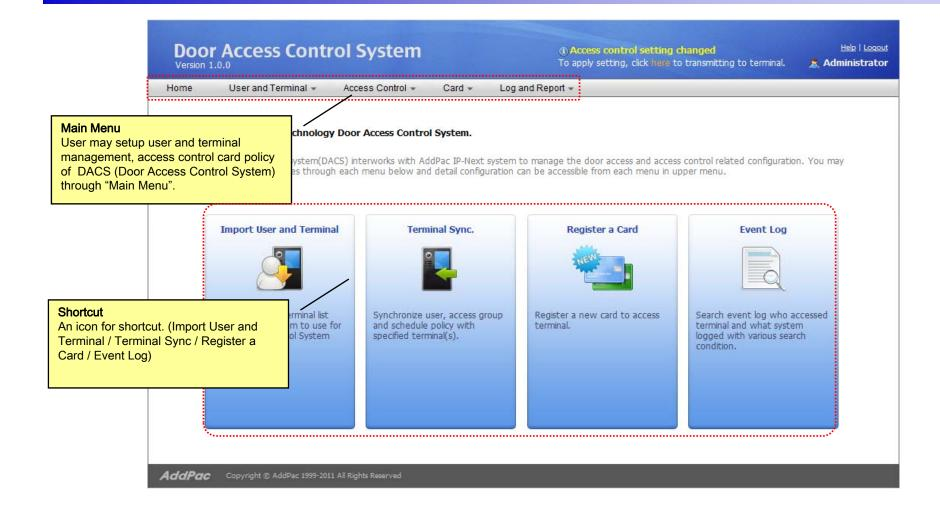
- DACS Login
- DACS Main
- User List
- Terminal List
- Import User and Terminal
- Terminal Sync
- Access Control Group
- Schedule Template
- Day Template
- Card List
- Register a Card
- Event Log



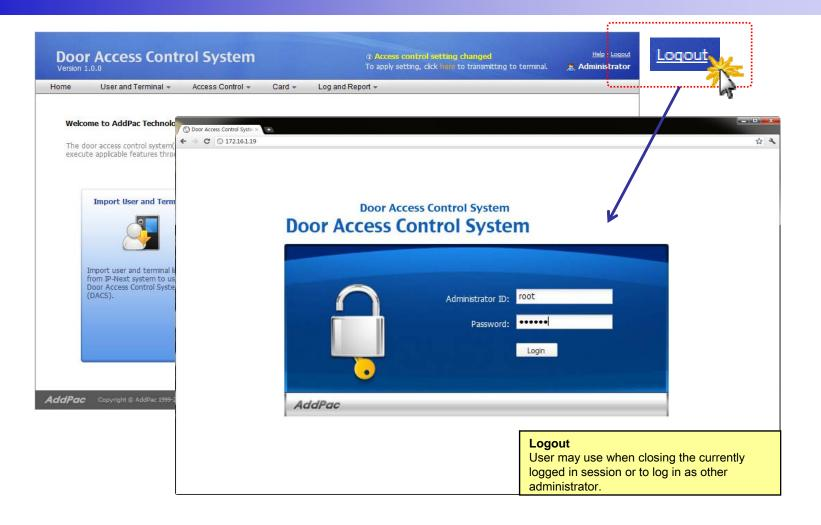
#### DACS Login



#### **DACS** Main



#### **DACS** Logout



# User List (1/3)

User and Terminal 👻	Access Control +	Card 👻 Log and F	Report +				
User List Terminal List Import User and Terminal Terminal Sync. Ie door access control system of ecute applicable features is your	Version 1.0.0	ess Control		To apply setting,	ol setting changed click here to transmitting to	terminal.	He 🎘 Admir
	Home User	and Terminal 👻 Acc	ess Control + Card +	Log and Report 👻			
<b>F</b>			cch for all users. You can proceed	Access Policy	Date Created	Modify	Import User
	1 1000	Choi jinsuk	/5Floor/SM/	Access Allow	2011-07-22 15:50:01		×
Import user and terminal list		Kwon hyojun	/5Floor/SM/	Access Allow	2011-07-22 15:50:00	Ľ	×
from IP-Next system to use Door Access Control System		Oh hyoungsuk	/5Floor/Framework/	Access Allow	2011-07-22 15:50:01	<b>P</b>	×
(DACS).	4 1015	Choi byunggu	/5Floor/Framework/	d Access Allow	2011-07-22 15:50:01	1	×
	5 1016	Lee seonghyun	/5Floor/Framework/	C Access Allow	2011-07-22 15:50:01	P	×
Cepyright © AddPac 1999-20							

AddPac

# User List (2/3)

me	User	and Terminal 👻 📝	Access Control +	Card -	Log and Repo	rt 👻			
	h List: All	access terminal user or a		'ou can proceed Search	d add/change/d	elete through the	screen.	Impo	rt User
	Extension	Name	Department	t	Acce	ss Policy	Date Created	Modify Delete	
1	1000	Choi jinsuk	/5Floor/SM/		d 4	ccess Allow	2011-07-22 15:50:01	🖹 🗶	
2	1008	Kwon hyojun	/5Floor/SM/	/5Floor/SM/		ccess Allow	2011-07-22 15:50:00		
3	1014	Oh hyoungsuk	/5Floor/Fra	mework/	d 4	ccess Allow	2011-07-22 15:50:01	IN ARK	
4	1015	Choi byunggu	/5Floor/Fra	mework/	d 4	ccess Allow	2011-07-22 15:50:01	🕑 🗙	
5	1016	Lee seonghyun	/SEloor/Fra	/SEloor/Framework/		ccess Allow	2011-07-22 15:50:01	😰 🗙	
dPa	ays import c IP-Next	ed user information System. as Last Name/ Fir		All Users Last Name First Name Department Extension All Users Deleted Users		Deck Access Control System           Image: An and a strain of the strain of th	An and an an an an an and an a	Haran yan. Internet meta Maryan dan Markan Jada dan Jaharan Jada dan Jada dan Jada dan Jaharan Jada dan Jada dan Ja	
		ension/ All Users/ [							
Jan		ansion/ All Users/ L	e is						



# User List (3/3)

Door Access Co	ontrol System	Access control setting changed	<u>Help</u>   <u>Loqout</u>	2. Security Acce	ss Policy						
Version 1.0.0	ontroi system	To apply setting, cick here to transmitting to termin	nal. 🙎 Administrator	If you allow this u	iser to access, be sure	the checkbox to enable	9.				
Home User and Termin	al 👻 Access Control 👻 Card	✓ Log and Report ✓		Allow access							
User Informatic	on and Policy			Allow access							
1. Profile				Select available ad	ccess group for this use	r. You can choose one	or more acces	s groups.			
Extension Number	1000	(4 digit Number)									-
First Name	jinsuk			Access group lis				Applied access g			
Last Name	Choi			Group Name	Schedule Policy	Description		Group Name	Schedule Policy	Description	
Position	Researcher			3floor door	All Allow			default group	All Allow	default access	
Department	/5Floor/SM/							job policy	working day	job policy acce	
E-Mail							0				
Home Phone											
Mobile Phone											
Card Serial Number		Register a Card									
Picture				·							
<u>}</u>											
		Profile It displays imported user inf from AddPac IP-Next Syste Profile information will not b User may register RF card clicking "Register a Card" b	m. be edited. by	Apply	ures, select 'Apply' or 'i Cancel		L	lser mag	Access y setup the of user.	Policy ne access	s terminal

# Terminal List (1/2)

ne	User and Terminal 🗸 🛛 🖌	Access (	Control + Card	<ul> <li>Log and R</li> </ul>	eport +						
Welcc	User List Terminal List mport User and Terri Terminal Synchronic Scenicor access control scenicor applicable features throug	<b>Do</b> Versi	or Access	Control	System			cess control se		ged Ismitting to terminal.	Help   🌋 Administ
		Home	User and Te	rminal 🚽 Acc	ess Control 👻	Card - Log:	and Report 👻				
	Import User and Termin	Displa	y the registered door								Import Terminal
			Terminal Name	Description	Status	Extension	IP Address	Model Name	Version	Date Created	Detail View
			2floor door terminal	2Floor door ter	Disconnected	1006	172.16.10.4	AP-VAC50		2011-07-29 17:08:50	₽ m
	nport user and terminal list		3floor door terminal	3Floor door ter	Disconnected	1002	172.16.10.1	AP-VAC20	8.50.001	2011-07-22 15:50:01	₽ m
	om IP-Next system to use oor Access Control System		5floor door terminal The main entrance d	5Floor door ter	Disconnected	1005	172.16.10.2	AP-VAC50 AP-VAC100		2011-07-29 17:08:50 2011-07-29 17:08:50	₽ ₽
Pac	Copyright © AddPac 1999-201										

AddPac

# Terminal List (2/2)

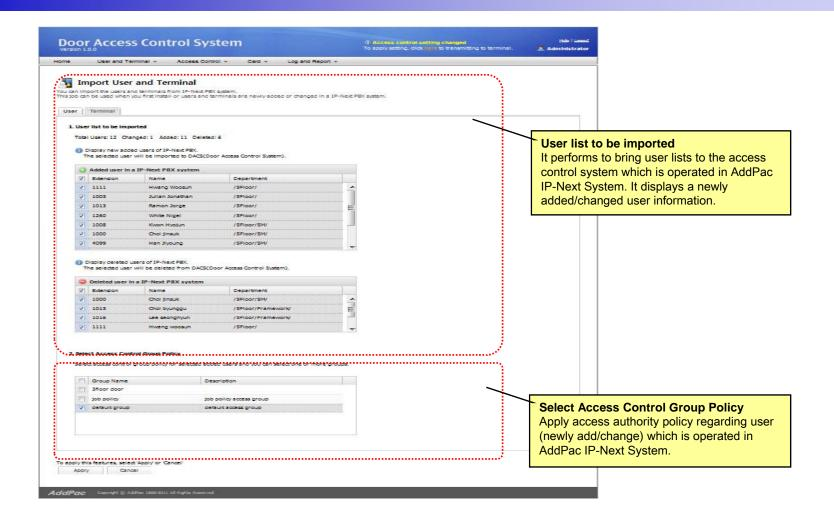
	User and Ter	minal - Acc	ess Control 👻	Card - Log	and Report +	<u>8</u>				
-	erminal List		ted from IP-Next P	BX system.					Import Ter	minal
Ter	rminal Name	Description	Status	Extension	IP Address	Model Name	e Version	Date Created	Detail Vi	ew
1 2fl	loor door terminal	2Floor door ter	Disconnected	1006	172.16.10.4	AP-VAC50		2011-07-29 17:08:50		
2 3fl	loor door terminal	3Floor door ter	J Disconnected	1002	172.16.10.1	AP-VAC20	8.50.001	2011-07-22 15:50:01		-
3 5fl	loor door terminal	5Floor door ter	Ø Disconnected	1005	172.16.10.2	AP-VAC50		2011-07-29 17:08:50		
4 The	e main entrance d	The main entran	Jisconnected	Required setting	172.16.10.3	AP-VAC100		2011-07-29 17:08:50		
						e				
						• Larguage	em Information		o internation	
						System O System - Language - LAN Statp - DACS	sion	10	Information AddPac Technology Nodel : VAC50_62 DAC5 Repostation : Fail	
						System O Syst • Language • Loto Setup • DACS	sion	10 100001 00	Information AddPacTechnologi Model: VAC50_62 DCG5: (0) DACS Registration: Fail SIP: 172.17.250.250(5050)	
						System         O           - Language         - UNI Stella           - UNI Stella         - WW Ver           - DACS         - System Time           - Stella State         - SW Ver           - Take Browser         - DACS N           - Call & Media         - OACS N	sion	8.00.001 (D) Fail	Information AddPac Technology Nodel : VAC50_62 DAC5 Repostation : Fail	
rminal	l List					System         O           - Language         -           - Using State         -           - Using State         -           - Obcis         -           - System Time         -           - Signers Time         -           - Signers Time         -           - Time Source         -           - Time Source         -           - Time Source         -           - Call & Media         -	500	8.00.001	Information AddPacTechnologi Model: VAC50_62 DCG5: (0) DACS Registration: Fail SIP: 172.17.250.250(5050)	
play th	ne list of acces					System         C           System         C           System         System           - UNI hata         Single Hanger           - Single Hanger         Strike           - Single Hanger         Cold &           - Single Hanger         Single Hanger           - Single Hanger         Cold &           - Single Hanger         Single Hanger           - Single Hanger         Cold &           - Single Hanger         Single Hanger           - Single Hanger         Cold &           - Single Hanger         Single Hanger	500	8.00.001 (D) Fail	Information AddPacTechnologi Model: VAC50_62 DCG5: (0) DACS Registration: Fail SIP: 172.17.250.250(5050)	
play th	ne list of acces from AddPac I	P-Next Syster	n.			System         O         System           Language         Language         Language         HWVer           LUB State         HWVer         SWVer         SWVer           OCIDES         Control Stateger         Dacis R         SWVer           Coll & Mediager         Dacis R         SW         SWVer           Coll & Mediager         Dacis R         SP         Second SP           - Server SP         Specified         SP         SP	500	8.00.001 (D) Fail	Information AddPacTechnologi Model: VAC50_62 DCG5: (0) DACS Registration: Fail SIP: 172.17.250.250(5050)	
play th oorted cess te	ne list of acces	P-Next Syster s updated per	n. iodically.			System         C         System           - Logicity         - Logicity         WWW           - Logicity         - Logicity         WWW           - Logicity         - Logicity         BWW           - Coldition         - BWH Biology         BWW           - Callel Bulletion         BWW         BWW           - Callel Bulletion         BWW         BWW           - Callel Bulletion         BWW         BWW           - State State         - State State         BWW	500	8.00.001 (D) Fail	Information AddPacTechnologi Model: VAC50_62 DCG5: (0) DACS Registration: Fail SIP: 172.17.250.250(5050)	



# Import User and Terminal (1/2)

<b>Oľ</b> n 1.(	Access Contro	I Syste	m			iss control setting chang y setting, click here to tran		Help   <u>Loqout</u> & Administrator	
	User and Terminal 👻 刘	Access Contro	l + C:	ard + Lo	g and Report +				
	User List Terminal List Import User and Terminal Terminal Sync. or access contensystem when applicable feature through e		Home	User and Term	Control S	Control + Card + L	og and Report +	Access control setting channed     To apply setting, did title to transmitting to termine	il. 🔥 Admir
	Import User and Terminal		Total	list to be Import Users: 12 Chang	ed: 1 Added: 11 Del users of 1P-Next PBX.	eted: 6 i(Door Access Control System).			
					P-Next PBX system				
			and the second s	Extension	Name	Department			
			1	1111	Hwang Woosun	/SFloor/	-		
			8	1005	Julian Jonathan	/SFloor/			
Tr	nport user and terminal list	Syr	9	1013	Ramon Jorge	/SFloor/	=		
			9	1260	White Nigel	/SFloor/			
	om IP-Next system to use for	and	1	1008	Kwon Hyojun	/SFloor/SM/			
	oor Access Control System	spe	~	1000	Chol jinsuk	/SFloor/SM/			
a	DACS).		9	4099	Han Jiyoung	/SFloor/SM/	-		
					rs of IP-Next PBX.	S(Door Access Control System).			
			0	Deleted user in a	IP-Next PBX system	•			
				Extension	Name	Department			
				1000	Chol finsuk	/SFloor/SM/	4		
				1015	Chol byunggu	/SFloor/Framework/	1		
			and a second second	1016	Lee seonghyun Hwang woosun	/SFloor/Framework/ /SFloor/			
				t Access Contro	I Group Policy				
1C	Copyright © AddPac 1999-2011 Al	Rights Rese	Selec	t access control gr	oup policy for selected	added users and you can select	one or more groups.		
				Group Name		Description			
			and the second se	3floor door					
				Job policy		Job policy access group			
			3	default group		default access group			
				features, select V Cancel					

#### Import User and Terminal (2/2)



# Terminal Sync (1/2)

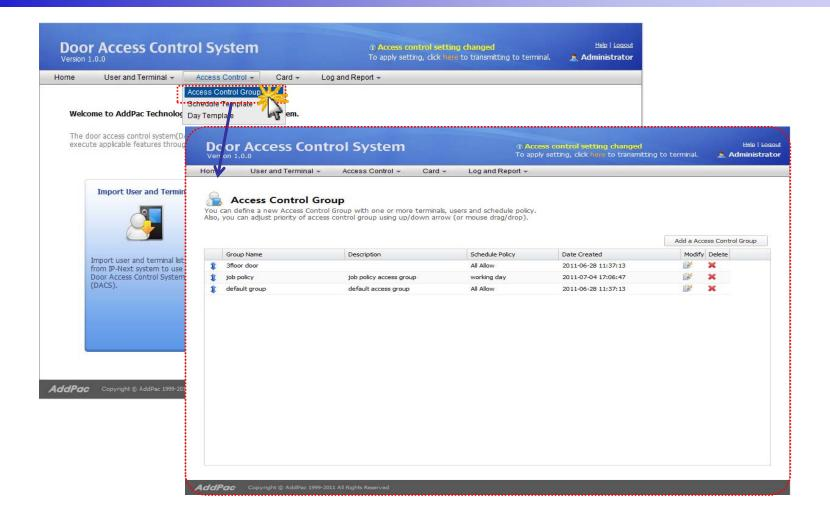
me	User and Terminal 👻 🖌	Access Control + Card +	Log and Report 👻				
	User List						
147-1	Terminal List						
wei	Terminal Sync.						
The	door second concerns	Door Access (	Control Syst	em	Access control s     To apply setting _click	etting changed chere to transmitting to terr	Help   Log minal. 🤶 Administrat
exec	ute applicable features thread	Version 1.0.0			To apply security, cito	chere to cransmicting to ten	Administrat
		Home User and Term	inal 👻 Access Con	ntrol - Card - Lo	g and Report 👻		
		· · · · · ·					
	Import User and Termina	Terminal Sync					
		Synchronize user, access grou Default checked terminals ha	up and schedule policy w	with selected terminals.			
		Default checked terminals ha	ve updated configuration	ns need to be synchronized.			
		Terminal Name	IP Address	Connection Status	Sync Status		
		2floor door terminal	172.16.10.4	Disconnected	Pot yet synchronized		
		3floor door terminal	172.16.10.1	Disconnected	Y Not yet synchronized		
	Import user and terminal list from IP-Next system to use f	Sfloor door terminal	172.16.10.2	Disconnected	Y Not yet synchronized		
	Door Access Control System	The main entrance door	172.16.10.3	🖉 Disconnected	🌾 Not yet synchronized		
	(DACS).						
dPa	Copyright © AddPac 1999-2011						
ara	Copyright © AddPac 1999-2011						
		To synchronize with selected	terminal above, select	Sync' button below. Select '	Cancel' button to cancel.		
		Sync Cancel					

# Terminal Sync (2/2)

lome	User and Termin	nal - Access	Control - Card - Lo	og and Report 👻	
Synchro	<b>Ferminal Sync.</b> nize user, access grou checked terminals hav	p and schedule pol e updated configur	icy with selected terminals. ations need to be synchronized		
V Ter	rminal Name	IP Address	Connection Status	Sync Status	
☑ 2fl	oor door terminal	172.16.10.4	Jisconnected	🌾 Not yet synchronized	
☑ 3fle	oor door terminal	172.16.10.1	🖉 Disconnected	🌾 Not yet synchronized	
✓ 5fle	oor door terminal	172.16.10.2	Disconnected	🖗 Not yet synchronized	
The The	e main entrance door	172.16.10.3	S Disconnected	🜾 Not yet synchronized	



#### Access Control Group (1/3)



AddPac

#### Access Control Group (2/3)

V CI DIOII	or Access Contr			To apply setting, click here to transmitt	ing to terminal.	administrat
lome	User and Terminal 👻	Access Control - C	ard 👻 Log and R	eport +		
You can	Access Control Grou define a new Access Control u can adjust priority of access	Group with one or more term	ninals, users and sched arrow (or mouse drag	ule policy. //drop).		
					Add a Acce	ss Control Group
G	Group Name	Description	Schedule P	olicy Date Created	Modify	Delete
1 3	floor door		All Allow	2011-06-28 11:37:13	Ľ	×
🤱 jo	b policy	job policy access group	working da	y 2011-07-04 17:06:47		×
1 d	lefault group	default access group	All Allow	2011-06-28 11:37:13	⊮ <u>₩</u>	×
				Access Control Group The associated proof of the same control group. The same control group can be agained to use an owner and of	an age of the	
splay i ser ma cking '	Control Group newly created "Access C y search access authori 'Add a Access Control G of Access Group is adjus	ty policy or register by Group' button.		A Serie Transformer Marger       Teamend care       Teamen		

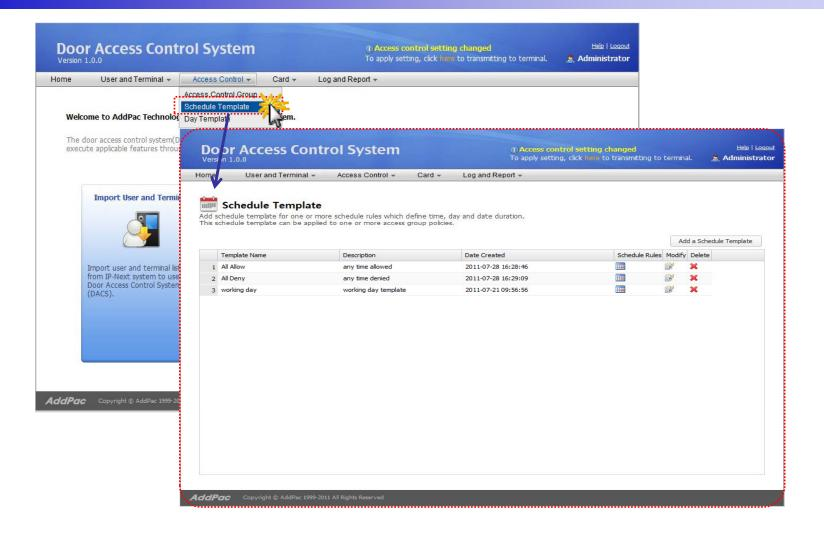


#### Access Control Group (3/3)

Home l	Jser and Terminal +	Access Control -	Card -	Log and Report +					
You can select t		oup		ccess control group can		blied to one or mo	re users at user setting page.		
1. Group Info	mation	Enter Group Name		1					
Group Name*		Enter Group Name							
Description		-							
2. Select Tern	ninal Access Policy								
Select terminal	to apply this access cor	ntrol group.							
Terminal Lis	it.			List of applied	termi	nals			
Terminal Name				Terminal Name		Description			
2floor door ter	minal 2Floor door t	erminal		Sfloor door term	inal	SFloor door term	inal		
			) J	0					
3. Select Sche	dule Policy						Add a Access Co Select Terminal Ac	cess Policy	·
All Allow	template to apply this						Select Schedule Pe - Select schedule	olicy	in access authority p ly in access authorit
To apply this fe	atures, please select 'Ad	ld' or 'Apply' button. To c	ancel, Select 'Ca	ncel button.			policy.		



#### Schedule Template (1/3)



# Schedule Template (2/3)

ome	User and Terminal 👻	Access Control -	Card 🗸	Log and Report 👻		
Add sched	chedule Template dule template for one or mor dule template can be applied				Add	l a Schedule Templat
Tem	nplate Name	Description		Date Created	Schedule Rules Modify	Delete
1 All A	Allow	any time allowed		2011-07-28 16:28:46		×
2 All C	Deny	any time denied		2011-07-28 16:29:09		×
3 wor	king day	working day template		2011-07-21 09:56:56		×
				International Academic Control of the second	Change the Name of Sci	
splay a i gister/e	Template newly created 'Schedu dit the schedule templa Template' button. User	ate by clicking 'Add				

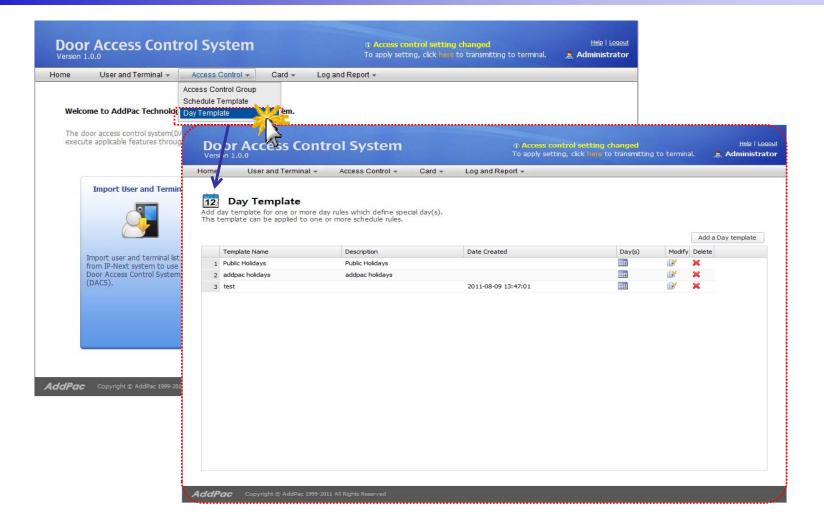


# Schedule Template (3/3)

ome	User and Ter	rminal 👻 🖌	Access Control 👻	Card 👻	Log and Rep	oort 👻				
	Schedule Rul y one or more schedu you can adjust priority	ule rules for a so	hedule template.	irrow (or mo	ouse drag/drop).				Add a Sd	hedule Rule
	Name	Description	Start	End	Date	Day Template	Access Policy	Date Created	Modify	Delete
1	All allow time	All allow tim	e 00:00	23:59	Sun ,Mon ,Tue	<b>,</b>	Allow	2011-07-21 09:59:15	Ľ	×
							Schedule Rule You can define schedule rule which de You can specify special day(s) with De	effines time duration to allow or deny the entrance. In Template.		
							Tou can define schedule nue which de You can specify special day(s) with Ba Rule Name* Description	when the duration to allow or deny the extension. I hands the second se		
							Too can before schedule viele which de Too can before you can be offy people devide with the Rule Rame" Description Three Day of Wavek Day Tompbos	Al alow time Al alow time Boldo Time		



#### Day Template (1/2)

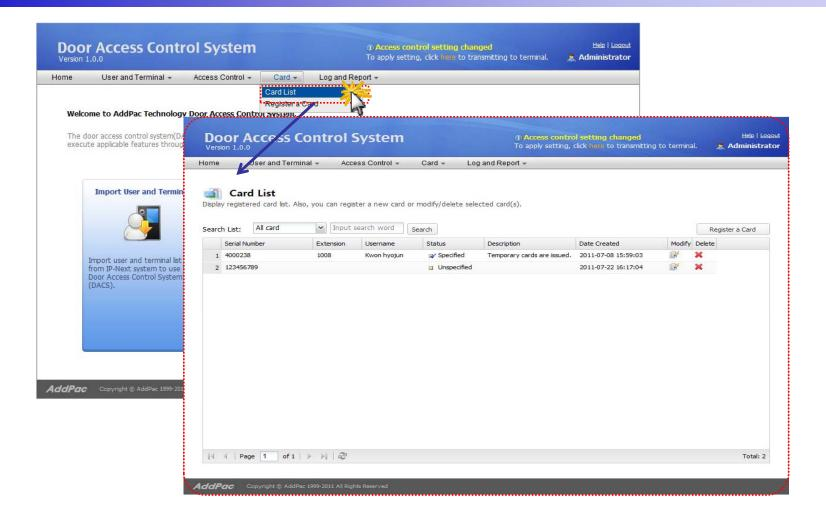


# Day Template (2/2)

ome	User and Terminal 👻	Access Control -	Card 🚽	Log and Report +				
dd day t	Day Template template for one or more day plate can be applied to one o	r rules which define spec r more schedule rules.	ial day(s).				Add a D	ay template
Ter	nplate Name	Description		Date Created		s) Mo	dify Delete	
1 Put	olic Holidays	Public Holidays			/ 🛄	ß	×	
2 add	dpac holidays	addpac holidays					×	/
3 tes	t			2011-08-09 13:47:01			×	
			None 1 Tridge 2 Oscel	Becolum Barthey Bothy Bart Bart Dated International Bart Bart Bart Bart Bart Bart Bart Bart	W X	emplate Name : Public escription : Public	Holidays Holidays	
ay Tem							Apply	Cancel
ter regi Day Te	newly created 'Day Terr istering holiday or spec implate' button, user m uthority policy by apply	ific date by 'Add ay perform	AddPac	orogi û delen (di gin oligen bancal				



## Card List (1/2)



# Card List (2/2)

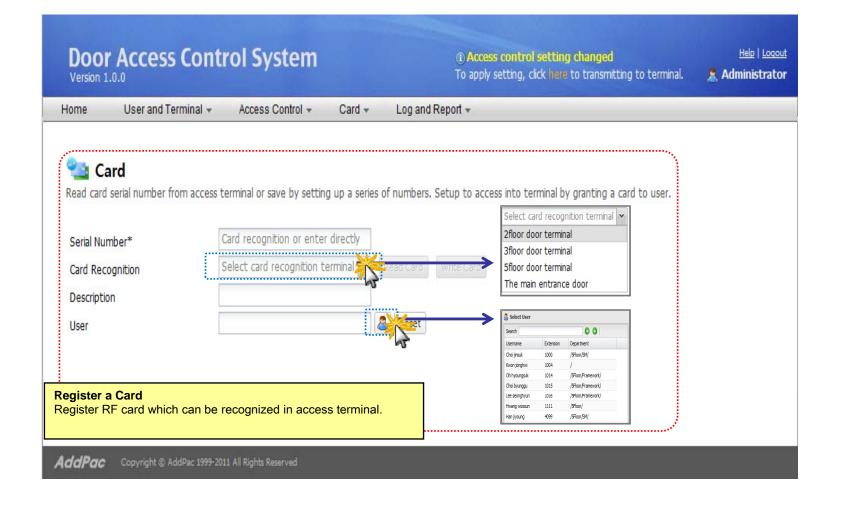
Door Version 1.	Access Cont	rol System			o <mark>l setting changed</mark> click here to transmittir	ng to terminal. 🛛 🙇	Help   Logo Administrato
lome	User and Terminal 👻	Access Control 👻	Card - Log	) and Report 👻			
Display reg Search List	······································		or modify/delete selected Search	cted card(s).	Date Created	Regist	er a Card
1 4000			Status	Temporary cards are issued.	2011-07-08 15:59:03		
2 1234	156789		Unspecified		2011-07-22 16:17:04		
			All card Serial Number Extension	Serial Number* Card Recognition Description	4000238 Select card recognitio Temporary cards are i	n terminal 🗸 Read Card	
				User	Kwon hyojun	💄 Reset	
umber / E	earch RF card issue s Extension) Issue/dele Card' button.			L			



#### Register a RF Card (1/2)

Door Access Control Sys	tem ®Acce To appl	ss control setting changed y setting, click here to transmitting to terminal.	Help   Logout	
Home User and Terminal + Access C	ntrol 👻 Card 👻 Log and Report 👻			
Welcome to AddPac Technology Door Acce	s Control System:			
	or Access Control Syste	m (1) Access of To apply set	ontrol setting changed ting, click here to transmitting to terminal.	<u>Help   Loqout</u> & Administrator
Import User and Termin Home	ser and Terminal - Access Contro			
The second se	Card rd serial number from access terminal or save by	setting up a series of numbers. Setup to access i	into terminal by granting a card to user.	
Serial	lumber* Card recognition or	enter directly		
Card R	ecognition Select card recogn	tion terminal 💌 Read Card Write Card		
Descri	tion			
User		a Reset		
AddPac Copyright © AddPec 1999-201	ister Cancel			
AddPo	Copyright © AddPac 1999-2011 All Rights Reserved			

# Register a RF Card (2/2)



# Event Log (1/2)

Door Access Control Sy	stem	① Access control setting changed To apply setting, click here to transmitting to t	Help   <u>Loqout</u> erminal. 🔉 Administrator	
Home User and Terminal + Access	Control - Card - Log al	nd Report 🗸		
Welcome to AddPac Technology Door Ag The door access control system(DA execute applicable features through Ver		ol System	Access control setting changed apply setting, click here to transmitting to termi	Help   Locout nal. 🔉 Administrator
Home	e User and Terminal 👻	Access Control + Card + Log and Report	÷	
Dura	ay various event log with search cor ation : [20] Extension Number : [7] Int Level : [7]	nditions (user, datetime, terminal registration). 11-07-31 2 ~ 2011-08-30 3 or 9 Search Reset		
AddPac Copyright © AddPac 1999-2013	Time Level	User Extension Event		
14 . <i>Add</i>	I of 0 ↓ ↓ ↓ Page 1 of 0 ↓ ↓ ↓ Page Copyright © AddPac 1999-2011 ↓			Event is not registered

AddPac

# Event Log (2/2)

Door Version 1	Access Con	trol System		① Access control setting changed To apply setting, click here to transmitting to terminal.	Help   Logout
Home	User and Terminal 👻	Access Control -	Card 👻	Log and Report 👻	
Display var Duration : User Exter Event Lev Time Event Log Search us occurs fro Duration	er information, acce m the access contro nsion Number el	Error Search Reset User Extension ss terminal status, an	1-08-30	Error Critical Error Warning Notice Information Debug nt	vent is not registered
AddPac	Copyright © AddPac 1999-	2011 All Rights Reserved			



# Thank you!

#### AddPac Technology Co., Ltd. Sales and Marketing

Phone +82.2.568.3848 (KOREA) FAX +82.2.568.3847 (KOREA) E-mail : sales@addpac.com

